Grisberg

Laporan Tahunan 2002 Annual Report







Contents

- 3 Corporate Information
- 4 Board of Directors
- 5 Directors' Profile
- 9 Chairman's Statement
- 22 2002 Overview
- 29 Statement Of Corporate Governance
- 35 Statement Of Internal Control
- 38 Audit Committee Report
- 43 Responsibility Statement
- 44 Ten-Year Financial Summary

- 45 Financial Highlights
- 47 Financial Results
- 86 Particulars of Group Properties
- 87 Carlsberg Sales Offices and Depots in Malaysia
- 88 Analysis of Shareholdings
- 90 Share Performance & Material Contracts
- 91 Notice of Annual General Meeting
- 96 Statement Accompanying Notice of Annual General Meeting

Proxy Form

The undisputed beer.

The original beer from the Danish Master
Brewer is the most popular beer in Malaysia.
Carlsberg Green Label is enjoyed for its
refreshing and consistently excellent taste.
Drinkers who have acquired the taste of
Carlsberg Green Label recognize that there is
no substitute for this premium quality beer
which is a requisite in social functions and
celebrations.

CHARACTERISTICS:

- Colour Pale yellow
- Alcohol Content 5.0%
- Pack Size
 Can 320ml
 Pint bottle 325ml
 Quart bottle 660ml
 Draught 22.7 litres
 Draught 30 litres







Corporate Information

DIRECTORS

Dato' Jorgen Bornhoft, D.P.T.J. (Kehormat) (Chairman)

Chan Hua Eng, R OBE

Jen. (B) Tan Sri Dato' Mohd. Ghazali bin Dato' Mohd. Seth, P.G.A.T., P.M.N., P.S.M., S.P.M.J., S.I.M.P., D.H.M.S., P.N.B.S., J.M.N., P.P.C., jssc, psc

Y.A.M. Tunku Naquiyuddin ibni Tuanku Ja'afar, D.K., D.K.Y.R., S.P.N.S., S.P.M.P., P.P.T.

Tan Sri Datuk Asmat bin Kamaludin *P.S.M., P.J.N., J.S.M., S.M.J., K.M.N.*

Mogens Thomsen

Paul Assar Bergqvist

Bjorn Sondenskov

Chin Voon Loong

MANAGING DIRECTOR

Bjorn Sondenskov

SECRETARY

Chin Voon Loong

AUDIT COMMITTEE

Chan Hua Eng (Chairman) (Independent Non-Executive Director)

Jen. (B) Tan Sri Dato' Mohd. Ghazali bin Dato' Mohd. Seth (Independent Non-Executive Director)

Y.A.M. Tunku Naquiyuddin ibni Tuanku Ja'afar (Independent Non-Executive Director)

Dato' Jorgen Bornhoft
(Non-Executive Chairman)

AUDITORS

Ernst & Young
Chartered Accountants

SOLICITORS

Shearn, Delamore & Co.

REGISTERED OFFICE

No. 55, Persiaran Selangor Section 15, 40200 Shah Alam Selangor Darul Ehsan Tel : (03) 5522 6688

Tel : (03) 5522 6688 Fax : (03) 5519 1931

E-mail: info@carlsberg.com.my Website: www.carlsberg.com.my

REGISTRARS

Signet Share Registration Services
Sdn. Bhd.
11th Floor, Tower Block
Kompleks Antarabangsa

Kompleks Antarabangsa Jalan Sultan Ismail 50250 Kuala Lumpur

BANKERS


Public Bank Berhad Wisma Lim Foo Yong 86, Jalan Raja Chulan 50200 Kuala Lumpur

Maybank Berhad Menara Maybank 100, Jalan Tun Perak 50050 Kuala Lumpur

HSBC Bank Malaysia Berhad 2, Leboh Ampang 50100 Kuala Lumpur

ABN Amro Bank Berhad Level 26, MNI Twins, Tower 2 11, Jalan Pinang 50450 Kuala Lumpur





- 1 DATO' JORGEN BORNHOF
 Non-Executive Chairman
- 2 CHAN HUA ENG
 Independent Non-Executive Director
- 3 JEN (B) TAN SRI DATO' MOHD GHAZALI BIN DATO' MOHD. SETH Independent Non-Executive Director
- 4 Y.A.M. TUNKU NAQUIYUDDIN IBNI TUANKU JA'AFAR

Independent Non-Executive Director

- 5 TAN SRI DATUK ASMAT BIN KAMALUDIN Independent Non-Executive Director
- 6 MOGENS THOMSEN Non-Executive Director
- 7 PAUL ASSAR BERGOVIST Director
- 8 BJORN SONDENSKOV Managing Director (not in picture)
- 9 CHIN VOON LOONG Executive Director



Directors' Profile

Dato' Jorgen Bornhoft,

D.R.T.J. (Kehormat)
Non-Executive Chairman
Member of Audit Committee
Member of Nomination Committee
Member of Remuneration Committee
Member of ESOS Committee

Dato' Jorgen Bornhoft, aged 61, a Dane, was appointed to the Board on 30 October 1995. On 18 November 2002, Dato' was appointed as Executive Chairman of CBMB and on 28 January 2003, he was appointed as Chief Executive Officer of Carlsberg Asia Pte Ltd. On 1 April 2003, Dato' stepped down as Executive Chairman of CBMB but remains as a Non-Executive Chairman.

Dato' Bornhoft holds a degree in Accountancy and Finance from the Copenhagen Business School. Prior to his appointment to Carlsberg Malaysia, Dato' was Vice-President in Carlsberg International A/S, responsible for licence agreements in Asia, foreign subsidiaries and new projects. Dato' Bornhoft was also previously a General Manager of a brewery in Greece.

Currently, Dato' Bornhoft holds directorships in ABN Amro Bank Berhad, South East Asia Brewery Ltd (Vietnam), The Ceylon Brewery Ltd (Sri Lanka), The Lion Brewery Ceylon Ltd (Sri Lanka), Hite Brewery Co. Ltd (Korea), Tsingtao Brewery Shanghai Songjiang Co. Ltd (China) and Lao Brewery Co. Ltd (Laos). Dato' is a past President of the Malaysian International Chamber of Commerce and Industry and now a Committee Member of the same. He is also a Board Member of the Malaysian Danish Business Council and Yayasan Kecemerlangan Sukan Malaysia.

Chan Hua Eng, R OBE

Independent Non-Executive Director Chairman of Audit Committee Chairman of Remuneration Committee Member of Nomination Committee Member of ESOS Committee

Mr Chan Hua Eng, aged 74, a Malaysian, was appointed to the Board on 6 December 1971.

Mr Chan is a law graduate with Honours from the University of Bristol, a Barrister-at-Law of Middle Temple and an Associate Member of the Malaysian Institute of Taxation. He was previously a Senior Partner at Shearn Delamore & Co., Chairman of the Malaysian Bar Council, part-time Judicial Commissioner and Chairman of the Sabah Inquiry Commission.

Mr Chan presently serves on the Boards of Malayan Cement Berhad, Lingui Development Berhad, Rohas-Euco Industrial Berhad, Pacific & Orient Berhad and Glenealy Plantations (Malaya) Berhad. He is also a Board Member of the Malaysian Danish Business Council.

Jen (B) Tan Sri Dato' Mohd Ghazali bin Dato' Mohd. Seth, P.G.A.T., P.M.N., P.S.M., S.P.M.J., S.I.M.P., D.H.M.S., P.N.B.S., J.M.N., P.P.C., jssc, psc Independent Non-Executive Director Member of Audit Committee

Jen (B) Tan Sri Dato' Mohd Ghazali bin Dato' Mohd. Seth, aged 74, a Malaysian, was appointed to the Board on 11 July 1997. Jen (B) Tan Sri Dato' Mohd Ghazali bin Dato' Mohd. Seth possesses numerous military qualifications from the United Kingdom, namely, Military Officer from the Royal Military College, Sandhurst, Military Command & Staff from the Staff College Camberly, Military Intelligence from the Staff Intelligence Ashford and Joint Services from Staff College Latimar. He retired as the Chief of Armed Forces after 35 years of service with the Malaysian Armed Forces. He has also served as a Senator in the Malaysian Parliament and as a Vice-President with the Ex-Servicemen Association.

Currently, Jen (B) Tan Sri Dato' Mohd Ghazali bin Dato' Mohd. Seth holds directorships in Nestle (Malaysia) Berhad and ABN Amro Bank Berhad. He also holds positions in various organisations, namely, Distinguished Fellow with the Institute of Strategic and International Studies (ISIS), Chairman of the Board of Trustees of Yayasan Amanah Pembinaan Insan, Member of the Board of Trustees of the Neuro Surgical Foundation, Director of United World College, Chairman of the Retired Armed Forces Officers Club and a Member of the Board of Trustees of the Johore Malay Chamber of Commerce of Malaysia.

Y.A.M. Tunku Naquiyuddin ibni Tuanku Ja'afar, D.K., D.K.Y.R., S.P.N.S., S.P.M.P. P.P.T.

Independent Non-Executive Director Member of Audit Committee

Y.A.M. Tunku Naquiyuddin ibni Tuanku Ja'afar, aged 56, a Malaysian, was appointed to the Board on 6 August 1999.

Directors' Profile (contd.)

Y.A.M. Tunku Naquiyuddin ibni Tuanku Ja'afar read International Politics at the University College of Wales in Aberystwyth and graduated with a Bachelor of Science degree with Honours in Economics from the same college. Tunku served in the Ministry of Foreign Affairs and was posted as the 2nd Secretary with the Malaysian Embassy in Paris. Tunku later headed Antah Holdings Berhad as its Chairman, a position held till today, which was vacated for a 5-year period during his tenure as the Regent of Negeri Sembilan from 1994 to 1999. Tunku was also a Council Member of the **Business Council for Sustainable** Development, a Geneva-based organisation, Founder and Head of the Federation of Public Listed Companies Berhad, Council Member of the Canada-ASEAN Centre and Committee Member of the Kuala Lumpur Stock Exchange.

Y.A.M. Tunku Naquiyuddin ibni Tuanku Ja'afar presently sits on the Boards of Antah Holdings Berhad, Malayawata Steel Berhad and Kian Joo Can Factory Bhd.

Tan Sri Datuk Asmat bin Kamaludin, P.S.M., P.J.N., J.S.M., S.M.J., K.M.N. Independent Non-Executive Director Chairman of Nomination Committee

Chairman of Nomination Committee Member of Remuneration Committee

Tan Sri Datuk Asmat bin Kamaludin, aged 59, a Malaysian, was appointed to the Board on 1 February 2001.

Tan Sri Datuk Asmat bin Kamaludin obtained a Bachelor of Economics (Honours) degree from the University of Malaya and later graduated with distinction from a special programme on the European Economic Community in Amsterdam. Tan Sri served in the Ministry of International Trade and Industry

(MITI) for 34 years, and retired as its Secretary General, a position he had held for 9 years. Dealing with both domestic and international trade sectors at MITI, he had also worked with several international bodies such as ASEAN, WTO and APEC, representing Malaysia in relevant negotiations and agreements. Tan Sri Datuk Asmat bin Kamaludin was also actively involved in several national organisations such as Johor Corporation, the Small and Medium Scale Industries and MATRADE.

Currently, Tan Sri Datuk Asmat bin Kamaludin is a Board Member of Malaysian Pacific Industries Bhd, UMW Holdings Berhad, Shangri-la Hotels Malaysia Bhd, Lion Industries Berhad, YTL Cement Berhad, Commerce-Asset Holdings Berhad, Matsushita Electric Company (Malaysia) Berhad, Symphony House Berhad, SCOMI Group Berhad and Permodalan Nasional Berhad. He is also a Member of a special Committee set up by MITI to discuss and monitor trade matters in relation to the WTO.

Mogens Thomsen

Non-Executive Director

Mr Mogens Thomsen, aged 42, a Dane, was appointed to the Board on 10 March 1999.

Mr Mogens Thomsen graduated from the Copenhagen Business School with a degree in International Trade & Economics. He has been working with the Carlsberg A/S Group for 22 years, beginning his career as a Management Trainee and subsequently holding positions such as Product Manager, Regional Sales Manager, General Manager and Group Vice-President of Carlsberg A/S and subsidiaries hereof in Denmark, France, Cameroon, Ivory Coast and Spain.

Mr Thomsen is presently the Sales and Marketing Director of Carlsberg Asia Holdings Pte Ltd as well as Chairman of South East Asia Brewery Ltd and Hue Brewery Ltd (both in Vietnam) and a Director of Carlsberg Singapore Pte Ltd.

Paul Assar Bergqvist

Non-Executive Director

Mr Paul Assar Bergqvist, aged 56, a Swede, was appointed to the Board on 18 November 2002.

Mr Bergqvist graduated from a Technical and Economic high school. Prior to his appointment to Carlsberg Malaysia, Mr Bergqvist held several senior positions in Sweden and was appointed as the Executive Vice President of Carlsberg Breweries A/S in 2001.

Currently, Mr Bergqvist is the Chairman of the Danish Malting Group and a member of the Board of Carlsberg Asia Ltd. in Singapore, Carlsberg-Tetley Brewing Ltd. in England and Danbrew Ltd A/S in Denmark. He is also a member of the supervisory board of several companies in Sweden, Russia and Turkey.

Mr Bjorn Sondenskov

Managing Director

Mr Bjorn Sondenskov, aged 41, a Dane, was appointed to the Board on 1 April 2003.

Mr Sondenskov holds a Bachelor of Science (Economics) degree from the Copenhagen Business School and a Diplome (a European Masters in General Management) from Ecole Europeenne des Affaires (Paris-Oxford-Berlin) which is part of the Chamber of Commerce and Industry in Paris. Prior to his appointment to Carlsberg Malaysia, Mr Sondenskov was the Director/Chief



Financial Officer and member of the Management Board of Hannen Brauerei GmbH, Germany, responsible for finance, controlling, information technology and production. Mr Sondenskov has been working with the Carlsberg A/S Group for 14 years, holding various positions such as Regional Manager, General Manager, Senior General Manager and Group Vice-President.

Mr Sondenskov does not hold any directorships in public companies.

Chin Voon Loong

Executive Director

Mr Chin Voon Loong, aged 46, a Malaysian, was appointed as an Alternate Director to Mogens Thomsen on 10 March 1999. Mr Chin was subsequently appointed as a Director on 1 April 2003.

Mr Chin obtained a Bachelor of Science (Honours) degree in Systems and Management from The City of London University and is a Fellow Member of the Institute of Chartered Accountants in England and Wales. He is also a Chartered Accountant with the Malaysian Institute of Accountants, an Associate Member of the Malaysian Institute of Taxation and a Member of the Institute of Company Secretaries, Malaysia. He was employed by Messrs Ernst & Whinney in London and subsequently, by the same firm in Kuala Lumpur. Mr Chin has worked

with Carlsberg Malaysia for 16 years. He currently holds the position of Chief Financial Officer/Company Secretary of Carlsberg Malaysia and Commercial Director of Carlsberg Marketing Sdn Bhd.

Mr Chin is a director of The Lion Brewery Ceylon Limited (Sri Lanka).

Other information on Directors

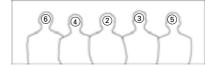
None of the Directors have any family relationship with any director/major shareholder of the Group and the Company, nor any interest in any business arrangement involving the Group and the Company. None of them have had any convictions for any offences within the past 10 years.

Management Team



- 1 **Bjorn Sondenskov** *Managing Director (not in picture)*
- 2 Chin Voon Loong
 Executive Director/
 Chief Financial Officer/
 Company Secretary
- 3 Martin James Cecil Technical Manager

- 4 Chan Chee Seng
 Corporate Services Manager
- 5 Walter Yu Teh Meng National Sales Manager
- 6 Johan Skov Jensen Market Development Consultant



The signature lager.

Carl's unique balance of rich aroma, bitterness and smoothness make it a favourite among sophisticated drinkers who enjoy the finer things in life.

CHARACTERISTICS:

- Colour Pale yellow
- Alcohol Content 5.0%
- Pack Size
 Can 320 ml
 Pint bottle 325ml
 Quart 640 ml
 Draught 22.7 litres



Since its inception, Carlsberg Malaysia has substantially increased production of the Carlsberg range of products. In addition to Carlsberg Green Label - the undisputed leader in the local beer market, the range also includes Carlsberg Special Brew, Carl's, Carlsberg Ice Beer, Chang Beer, Royal Stout, Jolly Shandy, Nutrimalt and Tetley's.





Chairman's

Statement

On behalf of the Board

the financial year ended

31 December 2002.

of Directors of Carlsberg Brewery

Malaysia Berhad, I am pleased to present the Annual Report and the Audited Financial Statements of the Group and the Company for

Chairman's Statement (contd.)

OVERVIEW

The Malaysian economy performed relatively well in 2002 on the back of strong domestic demand and encouraging export performance despite difficult global economic circumstances caused by the weak US economy and a protracted stock market slump. In the beer and stout industry, competitive activities were intensified to a new high. With these activities the Malaysian duty paid beer and stout markets registered increases in volumes. Meanwhile, low priced imported beers and the availability of smuggled beer continue to affect the local beer and stout markets.

The Group continued to maintain its market leadership in the beer market and grow its market share in the stout market through appropriate marketing and sales activities.

OPERATING RESULTS

Group revenue for the year under review at RM838.8 million was 0.3% lower than 2001. The lower revenue was primarily due to lower export sales.

Group profit before tax declined by 21.6% or RM34.8 million to RM126.8 million compared to the previous year. The decline in profits was mainly attributable to the high trade discounting as a result of the intense price competition in the market.

Shareholders' funds increased by 0.5% to RM539.8 million from RM536.9 million in 2001. Earnings per share was 66.9 sen compared to 83.0 sen in 2001. The Group's net tangible asset was unchanged at RM3.54 per share.

REVIEW OF OPERATIONS

The year under review was a challenging period with a high level of competitive activities. The Group continued to successfully maintain its market leadership in the overall beer and stout market.

Carlsberg Pilsner was given a fresh new look with the launch of the green bottles in line with the global look for the product. This was supported with a high profile advertising campaign. It is expected that this change will further strengthen the market share leadership position.

A new beer, Chang Beer, was launched during the year. Chang Beer is a high quality and affordable product that gives good value to consumers. The Group is optimistic that this will be a success in the Malaysian beer market. The Group also changed its packaging for the Jolly Shandy cans and at the same time introduced a new orange flavoured shandy. The Group believes that there is potential for growth in the shandy market.





The Group continued its long association with sports development through its sponsorship of various sport activities. Some of the major sponsorship activities during the year were the Carlsberg Malaysian Open and Carlsberg Malaysia Rugby Sevens. The Group also continued with its sponsorship of the Malaysian Olympic Council, cricket and table tennis.

The Carlsberg-Nanyang Top Ten Charity Concert continued its long run and had raised around RM200 million since it was first started in 1986. The Computer Education Fund continued with its fund raising campaigns during 2002 to provide computers to Chinese schools and interest free financial assistance to deserving students to pursue tertiary education in information technology. The Group also contributed to the Indian community by continuing to support the Education, Welfare and Research Foundation (EWRF).

Carlsberg took the number 2 position in AC Nielsen's inaugural list of Malaysia's top 100 brands by sales, outperforming all the other brewing industry brands. In the Reader's Digest Asia's SuperBrands Survey 2002 for Malaysia, Carlsberg took the Platinum Winner Award for three years in a row in the beer category and was the only beer brand to make it to the super brand status in 2002.

SHARE BUY-BACK

There were no further buyback of shares during the year under review.

The 1,165,000 ordinary shares representing 0.76 per cent of the issued and paid up share capital of the Company purchased in 1999 at an average price of RM10.34 per share have been retained as treasury shares.

The Board of Directors have recommended to the shareholders to approve the renewal of the share buy-back programme, the details of which have been included in the Circular to shareholders.

EMPLOYEES' SHARE OPTION SCHEME

Since the last allotment of share options comprising 1,265,000 ordinary shares of RM1.00 each at RM8.09 per share on 26 October 1998, there had been no further allotment during 2002.

The share options were exercisable from 27 October 2001 and as at 14 March 2003, 715,000 ordinary shares of RM1.00 each had been issued at RM8.09 per share for cash, upon the exercise of the options granted.

Chairman's Statement (contd.)

SHARE CAPITAL

Resulting from the exercise of the above mentioned share options, the issued and paid-up share capital of the Company has increased to 153,715,000 ordinary shares of RM1.00 each as at 14 March 2003. The share premium arising from this issue amounted to RM5.1 million.

OVERSEAS INVESTMENT

The Lion Brewery Ceylon Ltd (TLBCL) performed satisfactorily during the year under review. The Group's share of the income from TLBCL for the twelve months to 30 September 2002 amounting to RM2.2 million had been included in the financial statements for 2002.

With the improvement in the investment climate in Sri Lanka and the performance of the TLBCL share price on the Colombo Stock Exchange, the Group's provision for the diminution in value of its investment in TLBCL amounting to RM4.6 million was no longer required and was written back during 2002.

BOARD COMMITTEES

The various Board Committees have met in 2002 and had been effective in ensuring corporate governance. Details of the roles and responsibilities of the Board Committees have been set out in the Statement of Corporate Governance.


DIVIDENDS

The Company paid a gross interim dividend of 10 sen per share less Malaysian income tax on 11 October 2002.

The Board is recommending the payment of a final gross dividend of 15 sen per share less Malaysian income tax in respect of the 2002 financial year.

The Board is also recommending the payment of a special tax exempt dividend of 50 sen per share after taking into consideration the Group's funding requirements for operational and strategic needs.

The above dividends are subject to shareholders' approval. Upon approval, the final and special dividends would be paid on 23 May 2003.





OUTLOOK FOR 2003

The growth in the domestic consumption of beer and stout will continue to be affected by the economic climate in Malaysia, the increasing presence of smuggled beer products and the growing availability of low priced beer from neighbouring Asean countries. The highly intense price competitive environment is also expected to continue in the foreseeable future.

The Group will continue its efforts to maintain its market leadership in the beer sector and increase its market share for stout. In this, the Group will leverage on the strong brand equity of the Carlsberg Green Label Pilsner beer, which is three times that of its nearest competitor based on an independent survey conducted.

Barring any unforeseen circumstances, the Group's performance for the year 2003 is expected to be satisfactory.

APPRECIATION

Since the last Annual General Meeting, Mr Michael Iuul had resigned from the Board. The Board wishes to record its appreciation to Mr Michael Iuul for his contributions and guidance to the Group.

On behalf of the Board and Management of Carlsberg Brewery Malaysia Berhad, I thank all the shareholders, wholesalers, customers and consumers for their continued confidence and support for the Group.

I also wish to express the Board's appreciation to the Management and all the employees of the Group for contributing to the successful performance of the Group through their dedication and commitment.

DATO' JORGEN BORNHOFT

Chairman

Shah Alam 4 April 2003

The real man's beer.

Chang Beer is the latest addition to the brewery's range of high quality beers. In today's competitive market condition, together with our partner Beer Thai Company Limited in Bangkok, we are successful in giving beer drinkers a new taste at better value. In Malaysia, Chang Beer is brewed full-bodied with a little more bite, yet tastes distinctively smooth and uniquely refreshing.

CHARACTERISTICS:

- Colour Golden yellow
- Alcohol Content 5.0%
- Pack Size
 Can 320 ml
 Pint bottle 325ml
 Quart 635 ml



Since its inception, Carlsberg Malaysia has substantially increased production of the Carlsberg range of products. In addition to Carlsberg Green Label - the undisputed leader in the local beer market, the range also includes Carlsberg Special Brew, Carl's, Carlsberg Ice Beer, Chang Beer, Royal Stout, Jolly Shandy, Nutrimalt and Tetley's.



Penyata Pengerusi

Bagi pihak Lembaga Pengarah Carlsberg Brewery Malaysia Berhad saya dengan sukacitanya membentangkan Laporan Tahunan dan Penyata-Penyata Kewangan Beraudit bagi Kumpulan dan Syarikat untuk tahun kewangan berakhir 31 Disember 2002.

GAMBARAN KESELURUHAN

Ekonomi Malaysia menunjukkan prestasi yang agak baik pada tahun 2002 hasil rangsangan permintaan dalam negeri dan prestasi eksport yang menggalakkan dalam pada keadaan ekonomi sejagat yang sukar akibat ekonomi Amerika yang lemah dan kemerosotan pasaran saham yang berpanjangan. Dalam industri bir dan stout kegiatan-kegiatan bersaingan naik ke tahap yang lebih hebat. Dengan kegiatan-kegiatan ini, pasaran bir dan stout duti berbayar Malaysia mencatatkan pertumbuhan. Sementara itu, harga rendah bir import dan terdapatnya bir seludup terus menjejaskan pasaran bir dan stout tempatan.

Kumpulan terus mengekalkan kedudukan utama dalam pasaran bir dan melalui kegiatan pemasaran dan jualan yang berpatutan telah menambahkan agihan dalam pasaran stout.

KEPUTUSAN OPERASI

Perolehan Kumpulan pada tahun dalam kajian sebanyak RM838.8 juta adalah 0.3% lebih rendah berbanding tahun 2001. Punca utama perolehan yang lebih rendah ini adalah pengurangan jualan eksport.

Keuntungan Kumpulan sebelum cukai susut sebanyak 21.6% atau RM34.8 juta ke RM126.8 juta berbanding tahun sebelumnya. Pengurangan ini sebahagian besarnya disebabkan oleh diskaun dagangan akibat persaingan harga yang hebat dalam pasaran.

Tabung pemegang saham bertambah sebanyak 0.5% ke RM539.8 juta dari RM536.9 juta dalam tahun 2001. Pendapatan sesaham adalah 66.9 sen berbanding 83.0 sen dalam tahun 2001. Aset ketara bersih bagi Kumpulan kekal pada RM3.54 sesaham.

ULASAN OPERASI

Tahun dalam kajian adalah masa yang penuh dengan cabaran di mana kegiatan persaingan berada pada tahap yang tinggi. Kumpulan berjaya mengekalkan kedudukan ulungnya dalam pasaran keseluruhan bir dan stout.

Carlsberg Pilsner diberi penampilan baru apabila dilancarkan dalam botol hijau sejajar dengan imej sejagat produk. Pelancarannya disokong dengan kempen iklan yang menonjol. Perubahan ini dijangka akan mengeratkan lagi kedudukan ulung agihan pasaran.

Dalam tahun yang sama bir baru, Bir Chang telah dilancarkan. Bir Chang merupakan produk bermutu tinggi, mampu dibeli dan berbaloi dengan harganya buat konsumer. Kumpulan adalah optimistik tentang kejayaannya dalam pasaran bir Malaysia. Kumpulan juga telah menukarkan corak pembungkusan bagi Jolly Shandy dalam tin dan pada masa yang sama, memperkenalkan perisa oren baru. Kumpulan percaya pasaran shandy mempunyai potensi untuk berkembang.

Kumpulan meneruskan kaitan berpanjangannya dengan perkembangan sukan melalui tajaan beberapa kegiatan sukan. Antara tajaan yang terbesar dalam tempoh tahun ialah Terbuka Malaysia Carlsberg dan Ragbi Sevens Malaysia Carlsberg. Kumpulan juga meneruskan penajaan Majlis Olimpik Malaysia, kriket dan pingpong.

Penyata Pengerusi (sambungan)

Konsert Amal Carlsberg-Nanyang Top Ten masih diteruskan dan telah mengutip sebanyak RM200 juta sejak dimulakan dalam tahun 1986. Tabung Pendidikan Komputer meneruskan kempen mengutip derma dalam tahun 2002 untuk menyediakan komputer bagi sekolah-sekolah Cina dan bantuan kewangan tanpa faedah untuk pelajar-pelajar yang layak menerima untuk meneruskan pengajian tinggi dalam bidang teknologi maklumat. Kumpulan juga memberi sumbangannya kepada masyarakat Hindu dengan meneruskan bantuan buat Yayasan Pendidikan, Kebajikan dan Penyelidikan.

Carlsberg menduduki tempat kedua mengalahkan jenama lain industri bir, dalam senarai sulung AC Nielsen bagi jualan tertinggi 100 jenama Malaysia. Dalam tinjauan Superbrand Reader's Digest Asia 2002 bagi Malaysia, Carlsberg menerima Anugerah Pemenang Platinum tiga tahun berturut-turut bagi kategori bir dan dalam tahun 2002 merupakan satusatunya jenama bir yang berjaya mendapat status super brand.

BELIAN BALIK SAHAM

Dalam tempoh tahun yang sedang dikaji tiada lagi belian balik saham.

Sebanyak 1,165,000 saham biasa yang merupakan 0.76 peratus daripada modal saham terbitan dan berbayar Syarikat dibeli dalam tahun 1999 dengan harga purata RM10.34 sesaham dipegang sebagai saham perbendaharaan.

Lembaga Pengarah telah mengesyorkan kepada pemegang saham untuk meluluskan pembaharuan program pembelian balik saham di mana butiran dilampirkan dalam edaran kepada pemegang saham.

SKIM OPSYEN SAHAM PEKERJA

Sejak peruntukan opsyen saham yang terakhir pada 26 Oktober 1998 yang melibatkan 1,265,000 saham biasa RM1.00 sesaham pada harga RM8.09, tiada lagi peruntukan dibuat dalam tahun 2002.

Opsyen saham mula dibeli dari 27 Oktober 2001 dan setakat 14 Mac 2003, 715,000 saham biasa RM1.00 sesaham telah dikeluarkan pada harga RM8.09 tunai sesaham, apabila belian opsyen diluluskan.

MODAL SAHAM

Akibat pembelian opsyen saham yang disebut di atas, modal saham terbitan dan berbayar Syarikat telah bertambah ke 153,715,000 saham biasa RM1.00 sesaham pada 14 Mac 2003. Premium saham yang timbul dari terbitan ini berjumlah RM5.1juta.

PELABURAN LUAR NEGARA

The Lion Brewery Ceylon Ltd (TLBCL) mencatatkan prestasi yang memuaskan dalam tempoh tahun sedang dikaji. Untuk tempoh dua belas bulan hingga 30 September 2002 bahagian pendapatan Kumpulan dari TLBCL sebanyak RM2.2 juta telah dimasukkan ke dalam penyata-penyata kewangan tahun 2002.

Dengan suasana pelaburan di Sri Lanka dan prestasi harga saham TLBCL di Bursa Saham Colombo bertambah baik, peruntukan Kumpulan untuk pengecilan nilai pelaburan dalam TLBCL yang berjumlah RM4.6 juta tidak lagi diperlukan dan telah dipulangkan dalam tahun 2002.

JAWATANKUASA-JAWATANKUASA LEMBAGA

Semua jawatankuasa telah mengadakan perjumpaan dalam tahun 2002 dan telah menunjukkan keberkesanannya dalam memastikan urus tadbir koporat. Maklumat terperinci mengenai peranan dan tanggungjawab Jawatankuasa-Jawatankuasa Lembaga telah dijelaskan dalam Penyata Urus Tadbir Koporat.

DIVIDEN

Syarikat telah membayar dividen kasar interim sebanyak 10 sen bagi setiap saham ditolak cukai pendapatan Malaysia pada 11 Oktober 2002.

Lembaga mengesyorkan bayaran dividen kasar muktamad sebanyak 15 sen bagi setiap saham ditolak cukai pendapatan Malaysia bagi tahun kewangan 2002.

Setelah mengambil kira peruntukan kewangan Syarikat untuk keperluan operasi dan strategi, Lembaga juga mengesyorkan bayaran dividen istimewa dikecualikan cukai sebanyak 50 sen sesaham.

Dividen-dividen diatas adalah tertakluk kepada kelulusan dari pemegang-pemegang saham. Apabila diluluskan, dividen muktamad dan istimewa akan dibayar pada 23 Mei 2003.

TINJAUAN TAHUN 2003

Suasana ekonomi Malaysia, penyeludupan barangan bir yang kian meningkat dan munculnya dengan berleluasa bir berharga rendah dari jiran negaranegara Asean akan terus menjejaskan pertumbuhan penggunaan tempatan bir dan stout. Sejauh yang nampak pada masa depan, keadaan persaingan harga yang hebat juga dijangka akan berterusan.

Kumpulan akan meneruskan usahanya dalam mengekalkan kedudukan utamanya dalam segmen pasaran bir serta menambahkan lagi agihan pasaran dalam segmen stout. Dalam hal ini, Kumpulan akan mengguna kelebihan ekuiti jenama bir Carlsberg Green Label Pilsner yang kuat iaitu tiga kali ganda berbanding pesaingnya yang terdekat, berdasarkan tinjauan bebas yang telah dijalankan.

Prestasi Kumpulan bagi tahun 2003 dijangka memuaskan, kecuali berlakunya peristiwa di luar dugaan.

PENGHARGAAN

Sejak Mesyuarat Agung Tahunan yang terakhir, Encik Michael luul telah meletakkan jawatannya dalam Lembaga. Pihak Lembaga ingin merakamkan penghargaannya kepada Encik Michael luul atas segala sumbangan dan panduan beliau terhadap Kumpulan.

Bagi pihak Lembaga dan Pengurusan Carlsberg Brewery Malaysia Berhad, saya mengucapkan terima kasih kepada semua pemegang saham, pemborong, pelanggan dan konsumer atas sokongan dan keyakinan mereka yang berterusan terhadap Kumpulan.

Saya juga ingin menyampaikan penghargaan pihak Lembaga kepada Pengurusan dan semua kakitangan Kumpulan yang telah menyumbang kepada kejayaan prestasi Kumpulan melalui dedikasi dan komitmen mereka.

DATO' JORGEN BORNHOFT

Pengerusi

Shah Alam 4 April 2003

The honest to goodness stout.

Royal Stout was introduced to the Malaysian market in 1992 to complement the existing range of products. Over the past years, the brand has grown steadily to make a significant impact in the overall Malaysian Stout market. The growing popularity of Royal Stout is attributed to its value for money pricing, high quality brew and taste.

CHARACTERISTICS:

- Colour Black
- Alcohol Content 8.0%
- Pack Size
 Can 320 ml
 Pint bottle 325ml
 Quart 680 ml



Since its inception, Carlsberg Malaysia has substantially increased production of the Carlsberg range of products. In addition to Carlsberg Green Label - the undisputed leader in the local beer market, the range also includes Carlsberg Special Brew, Carl's, Carlsberg Ice Beer, Chang Beer, Royal Stout, Jolly Shandy, Nutrimalt and Tetley's.



主席獻詞

本人謹此代表馬來西亞皇帽釀酒厂有限公司董事部提呈于二零零二年十二月卅一日止財政年度的公司及集團常年報告与經審查的財務報告。

綜合概述

美國經濟蕭條和持續疲弱的股市導致全球經濟困難,盡管如此,馬來西亞二零零二年的經濟表現在強勁的內需和令人振奮的出口業績下仍然取得了相當杰出的表現。 啤酒和黑啤市場的競爭活動激烈,創下新高。在這种活動下,已納稅啤酒和黑啤銷量取得增加。与此同時進口的低价啤酒和走私啤酒繼續打擊本地啤酒和黑啤市場。

通過适當的市場和銷售活動,集團繼續保持高踞啤酒市場領導地位和持續提升黑啤市場占有率。

營運業績

在 檢 討 財 政 年 度 中, 本 集 團 取 得 了 八 億 三 千 八 百 八 十 万 零 吉 的 營 業 額 , 比 二 零 零 一 年 降 低 了 零 點 三 巴 仙 。 低 營 業 額 的 主 要 原 因 是 因 為 出 口 量 降 低 所 導 致 。

集團扣稅前盈利為一億二千六百八十万零吉較去年的扣稅前盈利降低了廿一點六 巴仙或相等于三千四百八十万零吉。盈利降低的主要原因是為了應付市場价格激烈 競爭而提供了高貿易折扣所導致。

股東基金增加零點五巴仙,即從二零零一年的五億三千六百九十万零吉增加至五億三千九百八十万零吉。今年的每股淨收益為六十六點九仙,而二零零一年為八十三仙。集團每股淨有形資產不變,維持在每股三零吉五十四仙的水平。

營業評估

此檢討年度是一個競爭活動激烈而充滿挑戰的年度。無論如何,集團繼續成功維持 在啤酒和黑啤整体市場上的領導地位。

為配合產品塑造全球化的形象,在向市場推介了青瓶裝后,皇帽白啤在外形上已煥然一新。在強勁的廣告宣傳攻勢下,這項外形的改變將進一步的鞏固它在市場上的領導地位。

今年我們推出了新啤酒-正啤。正啤是品質高超,价格實惠,給予消費者物超所值的啤酒。集團有信心它將在馬來西亞啤酒市場取得成功。集團也改變了Jolly Shandy的罐包裝,并同時推出了新的橙味Shandy。集團相信Shandy市場具有成長潛力。

集團繼續通過贊助各項運動盛會,協助推動体壇發展。財政年度中所贊助的運動項目包括了Carlsberg Malaysian Open 和 Carlsberg Malaysia Rugby Sevens。集團也繼續成為馬來西亞奧運理事會,板球和乒乓的贊助商。

皇帽、南洋商報十大歌星慈善義演繼續舉辦,從一九八六年創辦至今,共籌得了約兩億零吉的善款。皇帽、華總電腦教育基金于二零零二年繼續通過籌款運動為華小增添電腦和提供免利息貸學金予合格的資訊工藝科系學生。集團也繼續通過支持教育、福利研究基金(EWRF)捐助印度社群。

皇帽在AC Nielsen's 馬來西亞首一百名最佳銷售產品中排名第二,遙遙領先所有其他啤酒產品。在讀者文摘二零零二年亞洲馬來西亞超級品牌調查中,皇帽在啤酒類中贏得了連續三年的白金优胜獎,同時是唯一取得二零零二年超級品牌地位的啤酒。

股票回購

在檢討年度中,沒有回購任何股票。

總數一百一十六万五千的普通股是于一九九九年以平均每股十零吉卅四仙所回購, 這相等于已發出及繳足股票資本的零點七六巴仙。這些回購的股票已保留成為庫 存股。 董事會已獻議股東們批准新的股票回購計划,詳情已收錄在發予股東的通知書內。

雇員股票買賣方案

自從于一九九八年十月二十六日以每股八零吉九仙分配了价值每股一零吉的一百二十六万五千普通股后,二零零二年沒有進行任何分配。

雇員認購股于二零零一年十月二十七日展開認購,截至二零零三年三月十四日,總數七十一万五千的一零吉普通股經已以每股現金八零吉九仙的价格售出。

股票資本

隨著二零零三年三月十四日在雇員股票認購方案下,公司的已發售和繳足股本經已增加至每股一零吉的一億五千三百七十一万五千普通股。通過這項發售所取得的股份溢价總額為五百一十万零吉。

海外投資

The Lion Brewery Ceylon Ltd (TLBCL) 在財政年度中的表現滿意。集團分享了TLBCL 截至二零零二年九月卅日的十二個月中所取得的盈利為二百二十万零吉,這項收益已納入二零零二年的帳目中。

隨著斯里蘭卡的投資趨勢改善和TLBCL在可倫坡股票市場的股价,集團預定調低TLBCL股值四百六十万零吉的條款已不再需要,同時已在二零零二年取消。

董事部成員

各董事部成員經已在二零零二年舉行多次會議并有效地确保公司獲得良好的管理。 董事會的角色与職責經已詳列于公司管理條例。

股息

公司于二零零二年十月十一日發出每股十仙須扣除馬來西亞收入稅務的中期股息。

董事部獻議于二零零二年財政年度,發出每股十五仙須扣除馬來西亞收入稅務的終期股息。

董事部在考慮了公司營運及策略性的資金需求后,建議發出獲特別免除馬來西亞所得稅的每股五十仙的特別股息。

上述的股息有待公司股東們的批准。一旦獲得批准,終期股息和特別股息將于二零零三年五月二十三日發出。

二零零三年的展望

本地啤酒和黑啤消費成長預料將繼續受到馬來西亞的經濟趨勢、日益猖獗的走私啤酒及來自亞洲鄰國層出不窮的低价啤酒所影響。預料激烈的价格競爭情況也將在未來持續。

集團將借重于根据一項獨立調查証實比最接近的對手超越三倍的最大品牌,即皇帽 青標啤酒,繼續竭盡所能維持在啤酒市場上的領導地位和擴大黑啤的市場占有率。

除非出現意料之外的情況,否則集團二零零三年的業績預料將能達到滿意的表現。

鳴 謝

Mr Michael luul于上一次的股東大會后辭去了董事的職位。董事部謹此對Mr Michael luul 過去為集團所作出的貢獻和引導表達衷心的感謝。

我謹此代表皇帽釀酒厂(馬)有限公司董事部和管理層,感謝所有的股東,批發商,顧客和消費者長期以來對本公司的信心与支持。

我也要代表董事部向集團管理層及全体員工們所作出的貢獻及承諾,以協助公司維持輝煌業績致以崇高的謝意。

拿督岳庚聞豪

主席

沙亞南

二零零三年四月四日



The chill-out beer.

Carlsberg Ice Beer is produced through an ice brewing process where the temperature is reduced to minus four degree Celsius when ice crystals begin to form. The crystals are then removed resulting in a beer with an extraordinary balance, rich in flavour, smooth and easy to drink.

CHARACTERISTICS:

- Colour Blonde
- Alcohol Content 5.6%
- Pack Size
 Pint bottle 325ml



Since its inception, Carlsberg Malaysia has substantially increased production of the Carlsberg range of products. In addition to Carlsberg Green Label - the undisputed leader in the local beer market, the range also includes Carlsberg Special Brew, Carl's, Carlsberg Ice Beer, Chang Beer, Royal Stout, Jolly Shandy, Nutrimalt and Tetley's.



2002 Overview

ADDRESSING THE NEED TO CHANGE

In line with the Group's continuous pursuit of excellence, a new packaging was launched for Carlsberg Green Label. The change in packaging from amber to green bottles represents the global look for Carlsberg Green Label which is available in more than 150 countries around the world.

The bottle represents a fresh ultra cool new look while the same perfect quality beer is maintained. This trendy and contemporary packaging is expected to sustain the Group's market share and sales growth momentum.







Launch of the Green Bottle.

INTRODUCING ANOTHER CHOICE OF QUALITY BEER

Chang Beer, a new addition to the Group's product portfolio was introduced in August to offer beer consumers a further choice of a quality product at value for money pricing.

Chang Beer was originally brewed in 1995 by Carlsberg's Thai partner, Beer Thai Co Ltd in Bangkok, Thailand. Within five years of its introduction, Chang Beer became the leading national beer in Thailand. Today it is the number one national beer in Thailand claiming market share of around 60 per cent.



NEW LOOK AND NEW FLAVOUR FOR JOLLY SHANDY

To coincide with the 2003 Chinese New Year festivities as well as to address the changing tastes of the young and trendy, Jolly Shandy was introduced with a new orange flavour and a new refreshing look in December 2002.

The complete redesign of Jolly Shandy's packaging gives the product a fun, outgoing, active, energetic, stylish innovative, contemporary and youthful look.

Since its launch in 1985, Jolly Shandy has been enjoying steady growth. It complements Carlsberg's product portfolio to suit consumer tastes on social occasions.

Launching of the new look and flavour for Jolly Shandy.





2002 Overview (contd.)

REACHING OUT TO CONSUMERS

In keeping with the strategy of involving the Carlsberg brand in prestige sports, the Group continued its sponsorship of the Carlsberg Malaysian Open which was staged at the Royal Selangor Golf Club.

The 2002 tournament was the richest national open golf championship on the Asian PGA tour with USD1.0 million prize money. The players included stars like Michael Campbell, Padraig Harrington, lan Woosnam, Nick Faldo and Jean Van De Velde. Alastair Forsyth of Scotland won the title.

Carlsberg Malaysian
Open 2002 prize
presentation ceremony.





The Group also sponsored the 2002 Carlsberg Malaysia Sevens rugby event which was played to a packed stadium at the Petaling Jaya Stadium in Kelana Jaya. Sixteen countries took part in the tournament which had been included in the prestigious IRB World Sevens Series since 2001.





Carlsberg caught up with the World Cup fever by organizing a football campaign during the month of June. Beer promotions were conducted at various venues as the World Cup matches were being screened.

2002 Carlsberg Malaysia Sevens rugby teams in action.

World Cup 2002 promotion at Carlsberg outlets.





2002 Overview (contd.)

Alan Tam at his concert sponsored by Carlsberg.



On the music scene, consumers and music fans were rewarded with a memorable evening of premium quality entertainment at the Alan Tam Golden Concert 2002. This Carlsberg Hot Trax sponsorship is a community relation programme geared to promote music and the arts amongst loyal Carlsberg supporters and young adults.

Carlsberg continued its support for jazz music with the staging of four weekends of jazz performances at the Mont Kiara fountain courtyard. A total of ten groups, four of which are international bands, provided live entertainment at the Carl's Sunrise Jazz Festival.

Carl's Sunrise Jazz Festival.





The Computer Education Fund, jointly undertaken by Carlsberg and the Federation of Chinese Associations Malaysia raised a sum of RM0.45 million in year 2002. The funds raised will continue to be used to grant study loans, to Chinese students pursuing IT education in universities and colleges.



Recipients for the study loan under the Computer Education Fund.

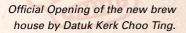


COMMITMENT TO QUALITY

The new state-of-the-art brewhouse was officially opened by the Deputy Minister of the Ministry of International Trade and Industry, Datuk Kerk Choo Ting, in September 2002. With this new plant, Carlsberg would be able to increase its annual production capacity by thirty per cent from 1 million hectoliters to 1.3 million hectoliters.

This fully automated brew house brings the Group's total plant and equipment investment over the last four years to above RM100 million.







New pre-run vessel, wort kettle and whirlpool.

DEPOT RELOCATION

Staff at the Central Depot moved into their new office at Lot 22, Jalan Pengapit, Shah Alam in May 2002. Acquired in 1996, the property adjoins the brewery at the south-western end and houses a three-storey office block and a warehouse.



The original strong beer.

Special Brew is undoubtedly the original strong beer in Malaysia since the brand was first introduced to the market in 1974. Special Brew has a rich, robust and challenging taste. The alcohol strength of 8.8% by volume is very well received by our loyal consumers who prefer a stronger beer.

CHARACTERISTICS:

- Colour Dark Gold
- Alcohol Content 8.8%
- Pack Size
 Can 320ml
 Pint bottle 325ml
 Quart bottle 680ml



Since its inception, Carlsberg Malaysia has substantially increased production of the Carlsberg range of products. In addition to Carlsberg Green Label - the undisputed leader in the local beer market, the range also includes Carlsberg Special Brew, Carl's, Carlsberg Ice Beer, Chang Beer, Royal Stout, Jolly Shandy, Nutrimalt and Tetley's.



Statement of Corporate Governance

The Board of Directors is committed to ensuring that the highest standards of corporate governance are practiced throughout the Group as a fundamental part of discharging its responsibilities to protect and enhance shareholder value and the financial performance of the Group.

To this end, the Board continues to implement the recommendations of the Malaysian Code of Corporate Governance ("Code"), which sets out the principles and best practices on structures and processes that companies may use in their operations towards achieving the optimal governance framework.

COMPLIANCE STATEMENT

The Group has not complied with the Principle and Best Practice of the Code set out in the schedule below throughout the year. The reason for non-compliance is specified accordingly.

Provision of the code	Details	Reasons
AA.VII	Nomination of a Senior Independent Non-Executive Director to whom concerns may be conveyed.	Given the current composition of the Board, in particular its strong and independent element, the Board does not consider it necessary to nominate a recognised Senior Independent Non-Executive Director.
B.III	Disclosure of details of the remuneration of each director	The Board has considered this Principle against the backdrop of compliance with a related disclosure required under the Kuala Lumpur Stock Exchange Rules, i.e. that of disclosure of an analysis of Directors' Remuneration by applicable bands of RM50,000 (refer to Note 7 to the accounts). The Board is of the view that the transparency and accountability aspects of corporate governance as
		applicable to Directors' Remuneration are appropriately served by the 'band disclosure' made.

Statement of Corporate Governance (contd.)

The statement in the ensuing paragraphs describes how the Group has applied the principles and best practices of the Code.

A. DIRECTORS

I. The Board

An effective Board leads and controls the Group whereby collective decision and/or close monitoring is conducted on issues relating to strategy, performance, resources, standards of conduct and financial matters.

During the year ended 31 December 2002, 6 Board Meetings were held. The following is the record of attendance of the Board Members:-

Directors	No. of meetings attended
Michael luul (resigned on 18.11.2002)	5/6
Dato' Jorgen Bornhoft	6/6
Chan Hua Eng	6/6
Jen (B) Tan Sri Dato' Mohd Ghazali bin Dato' Mohd. Seth	6/6
Y.A.M. Tunku Naquiyuddin ibni Tuanku Ja'afar	4/6
Tan Sri Datuk Asmat bin Kamaludin	5/6
Mogens Thomsen	6/6
Paul Assar Bergqvist (appointed on 18.11.2002)	-
Bjorn Sondenskov (appointed on 1.4.2003)	-
Chin Voon Loong (appointed on 1.4.2003)	-

The Board intends to meet at least 4 times a year, with additional meetings convened where necessary.

In the intervals between Board meetings, for exceptional matters requiring urgent Board decisions, Board decisions are obtained via circular resolutions which are attached with sufficient information required for an informed decision.

The Board has delegated specific responsibilities to the following Board Committees:-

1. Audit Committee

The Audit Committee was established on 15 April 1994. Please refer to the Audit Committee Report on page 38.

2. Nomination Committee

The Nomination Committee was established on 1 October 2001. The Committee had 2 meetings during the year ended 31 December 2002.

Members

Tan Sri Datuk Asmat bin Kamaludin - Chairman (Independent Non-Executive Director)
Chan Hua Eng (Independent Non-Executive Director)
Dato' Jorgen Bornhoft (Executive Chairman*)

Key responsibilities

- Reviewing the Board composition and recommending new nominees to the Board as well as Board committees for the Directors' consideration.
- Assessing the effectiveness of the Board, Board Committees and each Director every year, taking
 into consideration the required mix of skills and experience and other requisite qualities including
 core competencies contributed by Non-Executive Directors.

3. Remuneration Committee

The Remuneration Committee, which was established on 18 August 2001, had 3 meetings during the year ended 31 December 2002.

Members

Chan Hua Eng - Chairman (Independent Non-Executive Director)
Tan Sri Datuk Asmat bin Kamaludin (Independent Non-Executive Director)
Dato' Jorgen Bornhoft (Executive Chairman*)

Key responsibilities

- Recommending the level of the Executive Directors' remuneration package.
- Evaluating the remuneration packages of senior management executives.

4. ESOS Committee

The ESOS Committee was set up on 30 April 1998. Meetings of the ESOS Committee are held when necessary. During the year ended 31 December 2002, no meeting was held.

Members

Dato' Jorgen Bornhoft (Executive Chairman*)
Chan Hua Eng (Independent Non-Executive Director)

Key responsibilities

Administering the Carlsberg Employees' Share Option Scheme in accordance with the objectives and regulations as stated in the Bye-Laws which include:-

- Recommending to establish, amend and revoke any rules or arrangement relating to the ESOS where necessary.
- Determining all questions of policy and expediency that may arise in the administration of the ESOS and exercising such powers and performing such acts where necessary.

Note*: Dato' Jorgen Bornhoft, who was previously the Managing Director, was appointed as Executive Chairman on 18.11.2002. On 1.4.2003, he stepped down as Executive Chairman but remains as Chairman.

Statement of Corporate Governance (contd.)

II. Board Balance

Upon the internal restructuring of CBMB's major shareholder, Carlsberg Asia Pte Ltd, the then Chairman of CBMB, Michael Iuul, resigned on 18 November 2002 and for the purposes of continuity, Dato' Jorgen Bornhoft was appointed as the Executive Chairman which combined the roles of Chairman and Managing Director. The strong independent element of the Board, whereby more than 50% were independent, ensured a balance of power and authority at this time.

On 1 April 2003, upon the change in Dato' Jorgen Bornhoft's Board position from Executive Chairman to Chairman, and the appointment of Bjorn Sondenskov as Managing Director, the roles and responsibilities of the Chairman and Managing Director are made clearly distinct to further enhance the existing balance of power and authority. The Chairman holds a Non-Executive position and is primarily responsible for matters pertaining to the Board and the overall conduct of the Group. The Managing Director oversees the running of the Group and the implementation of the Board's decisions and policies.

During the year, the Board had 7 members, comprising 6 Non-Executive Directors and 1 Managing Director/ Executive Chairman. Out of the 7 Directors, 4 were Independent Directors, which was in excess of the statutory requirement of one-third. From 1 April 2003 onwards, the Board has 9 members consisting of 7 Non-Executive Directors and 2 Executive Directors. Out of the 9 Directors, 4 are Independent Directors, which still exceeds the one-third statutory requirement. Collectively, the Directors bring a wide range of business, legal, financial and technical experience relevant to the Group. The profile of each Director is summarised under pages 5 to 7.

The presence of Independent Non-Executive Directors ensures that issues of strategies, performance and resources proposed by the management are objectively evaluated, taking into consideration the long-term interests of shareholders, employees, customers, suppliers and other communities in which the Group conducts its business. The relatively large number of Independent Directors also ensure that the investment of minority shareholders is fairly reflected through Board representation.

III. Supply of Information

All Directors are furnished with a comprehensive Board File including the meeting agenda usually at least 2 weeks before each Board meeting. Sufficient time is given to enable the Directors to solicit further explanations and/or information, where necessary, so that deliberations at the meeting are focused and constructive.

The Board File includes, amongst others, sales and marketing development and strategies, financial results and forecasts, status of major projects, minutes of meetings of Board Committees and other major operational, financial and legal issues. In addition, there is a schedule of matters reserved specifically for the Board's decision.

All Directors have access to the advice and services of the Company Secretary as well as to all information within the Group. There is also a formal procedure sanctioned by the Board of Directors, whether as a full board or in their individual capacity, to take independent professional advice, where necessary and in appropriate circumstances, in furtherance of their duties, at the Group's expense.

IV. Appointments to the Board

The Malaysian Code on Corporate Governance endorses, as good practice, the setting up of a Nomination Committee to formalise procedures for appointments to the Board. Although the Code states that this procedure may be performed by the Board as a whole, as a matter of best practice, it recommends that this responsibility be delegated to a committee.

To this end, the Nomination Committee is charged with the responsibility of, amongst others, recommending the appointment of new Directors to the Board.

Carlsberg has an induction and education programme for new Board members, which includes a visit to the brewery and meetings with the Chairman and department heads to better understand the operations and business of the Group, which will allow the Director to contribute effectively from the outset of the appointment.

In addition, a formal schedule of matters requiring Board's approval is furnished to the new Director which includes, amongst others, material acquisitions and disposals of assets, authority levels, treasury policies, risk management policies and corporate plans and budget.

V. Re-election

In accordance with the Company's Articles of Association, all Directors are subject to election at the first Annual General Meeting after their appointment.

The Articles also provide that at least one third of the Directors be subject to re-election by rotation at each Annual General Meeting. Directors over 70 years of age are required to submit themselves for re-appointment at every Annual General Meeting in accordance with Section 129(6) of the Companies Act, 1965.

B. DIRECTORS' REMUNERATION

I. Remuneration Policy

The objective of the Group's remuneration policy is to attract and retain the Directors required to lead and control the Group effectively. In the case of Executive Directors, the components of the remuneration package are linked to corporate and individual performance. For Non-Executive Directors, the level of remuneration is reflective of their experience and level of responsibilities.

II. Remuneration Procedure

The Remuneration Committee recommends for the Board's approval, the framework of executive remuneration and its cost level of the Executive Directors' remuneration package.

Non-Executive Directors' fees are determined by the Board as a whole with the Director concerned abstaining from deliberations and voting on decisions in respect of his fee.

The fees payable to Directors are subject to the approval of shareholders.

III. Details of Remuneration

Details of the number of Executive and Non-Executive Directors in remuneration bands of RM50,000 for the year ended 31 December 2002 are disclosed in the Statutory Accounts as Note 7 of the Notes to the Accounts.

Statement of Corporate Governance (contd.)

C. INVESTOR RELATIONS AND SHAREHOLDER COMMUNICATION

The Board recognises the importance of an effective communications channel between the Board, shareholders and general public.

The annual reports, press releases, quarterly results and any announcements on material corporate exercises are the primary modes of disseminating information on the Group's business activities and financial performance.

The Annual General Meeting represents the principal forum for dialogue and interaction with shareholders. At every meeting, the Board sets out the progress and performance of the Group since the last meeting held. Shareholders are encouraged to participate in the subsequent question and answer session wherein Directors, Heads of Department as well as the Group's Auditors are available to respond to the queries raised. In the event that an answer cannot be readily given at the meeting, the Chairman will undertake to provide a written reply to the shareholder.

Each item of special business included in the notice of meeting will be accompanied by a full explanation of the effects of a proposed resolution.

During the year, the Chairman and/or key management personnel also hold discussions with the press and analysts when necessary, to provide information on the Group's strategy, performance and major developments. A press briefing is also held after each Annual General Meeting.

In addition, the Group maintains a website at www.carlsberg.com.my for shareholders and the public to access information on, amongst others, the Group's background and products, financial performance, frequently-asked questions (FAQs) and updates on its various sponsorships and promotions.

D. ACCOUNTABILITY AND AUDIT

I. Financial Reporting

In presenting the annual financial statements and quarterly announcement of results to shareholders, the Board takes responsibility in conveying a balanced and understandable assessment of the Group's position and prospects.

A statement by Directors of their responsibilities in preparing the financial statements is set out on page 43 of this Annual Report.

II. Internal Controls

The Board of Directors has always placed significant emphasis on sound internal controls which are necessary to safeguard the Group's assets and shareholders' investment. To this end, the Board affirms its overall responsibility for the Group's internal controls system which encompasses risk management practices as well as financial, operational and compliance controls. However, it should be noted that such system, by its nature, manages but not eliminates risks and therefore can provide only reasonable, and not absolute, assurance against material misstatement, loss or fraud.

Ongoing reviews are performed throughout the year to identify, evaluate, monitor and manage significant risks affecting the business and ensure that adequate and effective controls are in place. Such continuous review processes are conducted by the Group's independent and adequately resourced internal audit function as well as the management team. The findings of the internal audit function are regularly reported to the Audit Committee.

III. Relationship with Auditors

The role of the Audit Committee in relation to the external auditors is described on pages 41 to 42.



Statement on Internal Control

Responsibility

The Board is committed to the continuous improvement to internal controls and risk management practices within the Group to meet its business objectives. The Board affirms its overall responsibility for the effectiveness of the Group's systems of internal controls and risk management, and for reviewing the adequacy and integrity of these systems. However, such systems, by their nature, can only provide reasonable, and not absolute, assurance against material misstatement, loss and fraud. These systems are designed to manage, rather than eliminate, the risk of failure to achieve business objectives of the Group.

Risk Management Framework

The Group has in place an on-going process for identifying, evaluating, monitoring and managing the significant risks affecting the achievement of its business objectives. This is an on-going process, subject to regular review by the Board, and accords with the "Statement on Internal Control: Guidance for Directors of Public Listed Companies". The key elements of the Group's Risk Management Framework are described below:-

· Structure

The Group adopts a decentralised approach to risk management, whereby all employees take ownership and accountability for risks at their respective levels. The process of risk management and treatment is overseen by the Heads of Department.

A working group, the Risk Management Working Committee ("RMWC"), was established in 2002 to provide risk management support to Management for the Group as a whole. The role of the RMWC includes periodic reporting of the status of risk mitigation actions, new risks identified and risks that have changed characteristics. The RMWC comprising key persons from all departments, submits its reports to both the Management and the Audit Committee. The Audit Committee reports to the Board any significant changes in the business and external environment which affect key risks.

During the year, the RMWC took part in a one-day workshop together with other middle and senior management to review the key risks faced by the Group and their corresponding controls. In 2003, the RMWC has been meeting, and will continue to meet at the least, on a bi-monthly basis.

During the year, the Group formalised the Risk Management Framework and Risk Management Policy, which will continue to be reviewed periodically by the RMWC with objective feedback furnished to Management and the Board through the Audit Committee. During 2002, the RMWC submitted a report to the Audit Committee and the Board on the identified key risks faced by the Group and their corresponding controls.

Risk Assessment

During the year, a major project to formally identify and assess key risks and corresponding controls with the assistance of an external consultant was carried out. The key risks and controls specific to the Group were categorised as follows:-

- · Strategic, which are risks that affect the overall direction of the business
- Operational, which are risks that impact the delivery of the Group's products and services
- · Financial, which are risks associated with financial processes and reporting
- · Knowledge, which are risks associated with intellectual property and information resources

The identified risks were prioritised according to the degree of impact and likelihood of occurrence. Existing corresponding controls were assessed for adequacy, taking into account the level of risk involved and where necessary and feasible, additional controls were identified for implementation.

The Group maintains a database of key risks together with their corresponding controls.

Statement on Internal Control (contd.)

Internal Control System

The key elements of the Group's internal control system are described below:-

Control Environment

The importance of a proper control environment is emphasised throughout the organisation. Focus is directed towards the quality and abilities of the Group's employees with continuing education and training to enhance the skills of employees and reinforce qualities of professionalism and integrity. Such training also includes internal briefings and external seminars for selected employees to enhance the level of awareness and knowledge on matters relating to risk management and internal controls.

· Control Structure

The Board and Management have established an organisation structure with clearly defined lines of accountability and delegated authority. This includes well-defined responsibilities of Board committees and various management levels, including authorisation levels for all aspects of the business.

The key elements of the Group's control structure are as follows:

Management

- Management has introduced well-established standard operating procedures that cover all key aspects
 of the Group's various business processes. These policies and procedures deal with, amongst others,
 control issues for financial accounting and reporting, treasury management, asset security, information
 technology, health and safety, etc. The procedures are subject to regular reviews to cater for process
 changes, changing risks or further improvements.
- Aside from the standard operating procedures, changes in internal control procedures are also communicated via circulars and internal memos. Such circulars and memos are properly authorized by the relevant members of senior management.
- Regular visits by the head office personnel to branch depots.
- Regular meetings with the heads of sections/sales areas which provide a sound platform for the members
 of the sections/sales areas to communicate with and provide feedback to Management.

Internal Audit

The Group has an Internal Audit Department which independently carries out its functions and provides the Audit Committee and the Board with the assurance on the adequacy and integrity of the system of internal controls.

The Internal Audit Department reports to the Audit Committee on a quarterly basis.

The Audit Committee Report set out on pages 38 to 42 of this Annual Report contains further details on the principal responsibilities and activities of the Internal Audit Department in 2002.

Audit Committee

The Audit Committee, on behalf of the Board, regularly reviews the measures undertaken on internal control issues identified by the RMWC, Internal Audit, external auditors and Management. During the year, 46 reports were issued by the Internal Audit Department to the Audit Committee for their review.

The Audit Committee Report set out on pages 38 to 42 of this Annual Report contains further details on the activities undertaken by the Audit Committee in 2002.

Board

The Board holds regular discussions with the Audit Committee, Management, Internal Audit Department and external auditors and considers their reports on matters relating to internal controls and deliberates on their recommendations for implementation.

Reporting and Information

Business plans are prepared by Management, which form the basis for detailed budgets, which are prepared by business operating units and reviewed and approved by Management and the Board.

The monitoring of results against budget is conducted every quarter, with major variances followed up and management action taken, where necessary. Management also ensures that it has the knowledge of key market information in respect of the Group's products and takes pro-active measures as appropriate in the best interests of the Group.

Regular and comprehensive information is provided to Management, covering financial performance and key business indicators, key operating statistics/indicators, key business risks, legal, environmental and regulatory matters. Weekly meetings attended by Management, which includes the Executive Chairman/Managing Director, are held to discuss the various aspects of the financial and operational performance of the Group. Key matters affecting the Group are brought to the attention of the Audit Committee and are reported to the Board on a regular basis.

Monitoring and Review

There are processes for monitoring the system of internal controls and reporting any significant weaknesses together with details of corrective action.

The system is subject to ongoing review by the Board, Audit Committee, Management, Finance Department and Internal Audit Department. Responsibility for monitoring compliance with policies, procedures and guidelines rests principally with the Internal Audit Department, which reports directly to the Audit Committee as described above. Heads of Department are also actively involved in continually improving the control processes within their respective departments.

During the year, the Group had engaged external consultants to conduct a detailed study of the internal controls within its key business processes. Various initiatives had been identified to further enhance the overall internal control system. Responsibilities and timeframe for implementation of such initiatives were outlined with the status reviewed on a regular basis.

Review of Effectiveness

The Directors have taken the necessary steps to ensure that appropriate systems are in place for the assets of the Group to be adequately safeguarded through the prevention and detection of fraud and other irregularities and material misstatements.

The Directors believe that the system of internal controls is considered appropriate to business operations, and that the risks taken are at an acceptable level within the context of the business environment of the Group.

During the year, a number of improvements to internal controls were identified and addressed. There have been no significant weaknesses noted which have resulted in any material losses.

This Statement on Internal Control does not deal with the associated company as the Group does not have management control over its operations. However, during the year the associated company of the Group had also undertaken a Risk Assessment project through an external consultant. The detailed report on the key risks identified and their corresponding controls was submitted to the Group for review.

This statement is made in accordance with a resolution of the Board of Directors dated 20 February 2003.

Audit Committee Report

MEMBERSHIP AND MEETINGS

The Audit Committee had 4 meetings during the year ended 31 December 2002. The members of the Audit Committee and the record of their attendance are as follows:-

Membership	No. of meetings attended
Chan Hua Eng	4/4
(Chairman/Independent Non-Executive Director)	
Jen (B) Tan Sri Dato' Mohd Ghazali bin Dato' Mohd. Seth	4/4
(Member/Independent Non-Executive Director)	
Y.A.M. Tunku Naquiyuddin ibni Tuanku Ja'afar	2/4
Member/Independent Non-Executive Director)	
Dato' Jorgen Bornhoft	4/4
Member/Executive Chairman*)	,

Note*: Dato' Jorgen Bornhoft, who was previously the Managing Director, was appointed as Executive Chairman on 18.11.2002. On 1.4.2003, he stepped down as Executive Chairman but remains as Chairman.

The Heads of the Finance and Internal Audit Departments were invited to attend the meetings for the purpose of briefing the Audit Committee on the activities involving their areas of responsibilities. The Audit Committee was also briefed by the external auditor on the findings of the external audit.

TERMS OF REFERENCE

Terms of membership

- 1. The Audit Committee shall be appointed by the Board from amongst their number and shall consist of not less than 3 members with the majority being Independent Directors.
- 2. The members of the Audit Committee shall elect a Chairman from amongst their number who shall be an Independent Non-Executive Director.
- 3. At least 1 member of the Audit Committee must be or have the following :-
 - · a member of the Malaysian Institute of Accountants; or
 - at least 3 years' working experience and have passed the examinations specified in Part 1 of the 1st Schedule of the Accountants Act 1967 or be a member of one of the associations of accountants specified in Part II of the 1st Schedule of the Accountants Act 1967; or
 - a degree/masters/doctorate in accounting or finance with at least 3 years' post qualification experience in accounting or finance; or
 - at least 7 years' experience being a chief financial officer of a corporation or having the function of being primarily responsible for the management of the financial affairs of a corporation.

- 4. In the event of any vacancy in the Audit Committee, the Board shall within 3 months of that event, appoint such new members to make up the minimum number of 3 members.
- 5. No alternate director can be appointed as a member of the Audit Committee.
- 6. The term of office and performance of the Audit Committee and each of its members shall be reviewed by the Board at least once in every 3 years.

Authority

The Audit Committee is authorised by the Board to perform the following:-

- 1. To investigate any matter within its terms of reference. It shall have full and unrestricted access to any information pertaining to the Group, both the internal and external auditors and to all employees of the Group. It shall have the resources required to perform its duties.
- 2. To obtain external legal or other professional advice and secure the attendance of outsiders with relevant experience to attend, if necessary.
- 3. To promptly report to the Kuala Lumpur Stock Exchange, any matter reported by it to the Board which has not been satisfactorily resolved resulting in a breach of the KLSE Listing Requirements.

Functions

The functions of the Audit Committee shall be:

- 1. to review the following and report the same to the Board of Directors :-
 - (a) with the external auditor, the audit plan;
 - (b) with the external auditor, his evaluation of the system of internal controls;
 - (c) with the external auditor, his audit report, including his management letter and management's response;
 - (d) with the external auditor, any other matter he may wish to discuss (in the absence of management where necessary);
 - (e) the assistance given by the Company's officers to the external auditor;
 - (f) the adequacy of the scope, functions and resources of the internal audit function and that it has the necessary authority to carry out its work;
 - (g) the internal audit programme, processes, the results of the internal audit programme, processes or investigation undertaken and whether or not appropriate action is taken on the recommendations of the internal audit function;
 - (h) any appraisal or assessment of the performance of members of the internal audit function;
 - (i) any appointment or termination of senior staff members of the internal audit function;
 - (j) any resignations of internal audit staff members and provide the resigning staff member an opportunity to submit his reasons for resigning;

Audit Committe Report (contd.)

- (k) the quarterly results and year end financial statements of the Company and of the Group, prior to the approval by the Board, focusing particularly on :-
 - (i) changes in or implementation of major accounting policy changes;
 - (ii) significant and unusual events;
 - (iii) compliance with accounting standards and other legal requirements;
 - (iv) significant adjustments arising from the audit;
 - (v) going concern assumption;
- any related party transaction and/or conflict of interest situation that may arise within the Company or Group including any transaction, procedure or course of conduct that raises questions of management integrity;
- (m) any major findings of internal investigations and management's response;
- (n) the quarterly reports relating to Risk Assessment and the effectiveness and appropriateness of the Risk Management Framework; and
- 2. to recommend and consider the nomination and appointment of a person or persons as external auditors, the audit fees and any questions of resignation or dismissal; and
- 3. to consider any other functions as may be agreed to by the Audit Committee and the Board of Directors.

Meetings

- 1. Meetings shall be held not less than 4 times a year.
- 2. The quorum for each meeting shall be two independent Members of the Audit Committee.
- 3. The Chief Financial Officer, the Head of Internal Audit and the external auditor shall normally attend meetings. Other Board members and employees may attend meetings only upon the invitation of the Audit Committee.
- 4. At least once a year, the Audit Committee shall meet with the external auditor without executive board members present. The external auditor may also request a meeting if they consider that one is necessary.
- 5. The Company Secretary shall be the Secretary of the Audit Committee.

· Reporting Procedures

The Secretary shall circulate the minutes of meetings of the Audit Committee to all members of the Board.

SUMMARY OF ACTIVITIES OF THE INTERNAL AUDIT FUNCTION AND THE AUDIT COMMITTEE DURING THE YEAR ENDED 31 DECEMBER 2002

Internal Audit Function

Carlsberg has an Internal Audit Department which principal responsibility is to undertake regular and systematic reviews of the system of internal controls so as to provide reasonable assurance that such system continues to operate effectively and efficiently.

In attaining such objectives, the following activities were carried out by the Internal Audit Department in 2002:

- 1. ascertained the extent of compliance with established policies, procedures and statutory requirements;
- 2. carried out investigations and special reviews;
- 3. appraised the reliability and usefulness of the information developed within the Group for Management;
- 4. recommended improvements to the existing system of controls by way of issuing audit reports to the appropriate level of management capable of achieving satisfactory results and ensured corrective actions were taken;
- 5. assisted the various Departments within the Group in establishing revised "Guidelines on Internal Controls" (written procedures) and ensured adherence to the same; and
- 6. identified opportunities to improve the operations of and processes within the Group.

Summary of Activities of the Audit Committee

During the year ended 31 December 2002, the Audit Committee performed its duties as set out in its terms of reference.

The main activities undertaken by the Audit Committee were as follows:-

- Reviewed the external auditors' scope of work and audit plans for the year.
- Reviewed the results of the external audit, the audit report and the management letter, including Management's response.
- Considered and recommended to the Board for approval of the audit fees payable.
- Considered the independence and objectivity of the external auditors and the services provided, including non-audit services. Non-audit services totalling RM10,000 were payable to the external auditors during the year for tax advisory services.

Audit Committe Report (contd.)

- Reviewed the Internal Audit Department's resources requirements, programmes and plan for the year under review and the annual assessment of the Department's performance.
- Reviewed the internal audit reports, recommendations and Management's response. Discussed actions taken with Management to improve the internal controls system based on internal audit findings.
- Reviewed the Risk Management Framework and reports summarising the findings from work performed on the identification and assessment of enterprise-wide key risks.
- Reviewed the annual report and audited financial statements of the Company and the Group prior to the submission to the Board for their consideration and approval. The review was to ensure that the audited financial statements were drawn up in accordance with the provisions of the Companies Act, 1965 and the applicable approved accounting standards approved by MASB.
- Reviewed the quarterly unaudited financial results announcements before recommending them for the Board's approval. The review and discussions were conducted with the Chief Financial Officer.
- Reviewed the Company's compliance with the Listing Requirements of the KLSE, MASB and other relevant legal and regulatory requirements.
- Reviewed pertinent issues of the Group which had a significant impact on the results of the Group which included enhancement and further investment in existing products, cost rationalisation measures and human resource development.
- · Reviewed the significant related party transactions entered into by the Group.
- Reviewed the extent of the Group's compliance with the provisions set out under the Malaysian Code on Corporate Governance for the purpose of the Corporate Governance Statement pursuant to the KLSE Listing Requirements.

Responsibility Statement

RESPONSIBILITY STATEMENT BY THE BOARD OF DIRECTORS

In the course of preparing the annual financial statement for the Group and the Company, the Directors are collectively responsible for ensuring that these financial statements are drawn up in accordance with the requirements of the applicable Approved Accounting Standards in Malaysia, the provisions of the Companies Act, 1965 and the Listing Requirements of the KLSE.

It is the responsibility of the Directors to ensure that financial statements for each financial year present a true and fair view of the state of affairs of the Group and the Company at the end of the financial year and of the results and cash flows of the Group and the Company for the financial year.

In preparing the financial statements for the financial year ended 31 December 2002, the Directors have applied appropriate and relevant accounting policies consistently and in accordance with applicable accounting standards and made judgments and estimates that are reasonable and fair.

The financial statements are prepared on a going concern basis and the Directors have ensured that proper accounting records are kept which enable the preparation of the financial statements with reasonable accuracy.

Ten-Year Financial Summary

		F 16	WHEN SHE	TO SERVICE				1 4 4		
PROFIT AND LOSS ACCOUNT (RM - MILLION)										
	1993	1994	1995	1996	1997	1998	1999	2000	2001	2002
Revenue	407.0	461.3	525.5	609.6	685.9	707.8	771.4	852.0	841.1	838.8
Profit Before Tax	68.1	88.0	108.1	129.0	160.0	151.9	137.9	152.2	161.7	126.8
Taxation	20.4	25.8	31.1	37.3	44.2	37.4	_	42.2	35.7	25.0
Profit After Tax	47.7	62.2	77.0	91.7	115.8	114.5	137.9	110.0	126.0	101.8
Transfer from Revenue Reserves	_	_	_	-	_	1.2	-	_	_	-
	47.7	62.2	77.0	91.7	115.8	115.7	137.9	110.0	126.0	101.8
Dividends	21.9	27.8	28.0	43.4	65.8	115.7	109.3	82.0	82.0	103.6
Retained Earnings	25.8	34.4	49.0	48.3	50.0	0.0	28.6	28.0	44.0	(1.8)
BALANCE SHEETS (RM - MILLIO	ON)				er lands		7	Perfective Residence	- 10/19	
B/LD (1102 G112210 (1107 - 10112210	1993	1994	1995	1996	1997	1998	1999	2000	2001	2002
Issued and Paid-up										
Share Capital	81.6	102.0	102.0	102.0	153.0	153.0	153.0	153.0	153.0	153.7
Retained Earnings	100.0	114.0	163.0	211.4	210.3	209.1	237.7	265.8	380.8	379.0
Treasury Shares	-	-	-	-	-	-	-	(12.0)	(12.0)	(12.0)
General Reserves	5.8	5.5	5.8	5.8	5.8	5.8	5.8	5.8	5.8	5.8
Non-Distributable Reserves	10.5	10.5	10.5	10.5	10.5	13.0	11.9	11.4	9.3	13.3
Shareholders' Funds	197.9	232.3	281.3	329.7	379.6	380.9	396.4	424.0	536.9	539.8
Deferred Taxation	9.8	10.8	10.8	12.0	12.0	12.0	12.0	12.8	14.0	14.4
Daniel Dlank and	207.7	243.1	292.1	341.7	391.6	392.9	408.4	436.8	550.9	554.2
Property, Plant and Equipment (Net Book Value) Investment in	153.9	144.6	144.6	158.9	157.8	176.4	200.9	195.5	211.6	200.8
Associated Company	-	-	-	11.0	11.0	14.1	13.3	13.4	8.3	13.6
Long Term Investment	-	-	-	-	-	1.7	1.7	1.7	1.7	1.7
Net Current Assets	53.8	98.5	147.5	171.8	222.8	200.7	192.5	226.2	329.3	338.1
	207.7	243.1	292.1	341.7	391.6	392.9	408.4	436.8	550.9	554.2
FINANCIAL RATIOS		ACCESSION NO.	Alexand steel	19 9		4 10 10 10 10 10 10 10 10 10 10 10 10 10			the state of the	
	1993	1994	1995	1996	1997	1998	1999	2000	2001	2002
Pre-Tax Earnings per Share (RM)*	0.45	0.58	0.71	0.84	1.05	0.99	0.91	1.00	1.06	0.83
Post-Tax Earnings per Share (RM)*	0.31	0.41	0.50	0.60	0.76	0.75	0.91	0.72	0.83	0.67
Net Dividend per Ordinary Share (RM)	0.14	0.18	0.18	0.28	0.43	0.76	0.72	0.54	0.54	0.68
Net Assets Backing per Share (RM)**	1.29	1.52	1.84	2.15	2.48	2.49	2.61	2.79	3.54	3.54
Dividend Cover, No. of Times (Based on post-tax earning Return on Shareholders'	s) 2.2	2.2	2.8	2.1	1.8	1.0	1.3	1.3	1.54	0.98
Funds (%)	24.1	26.8	27.4	27.8	30.5	30.1	34.8	25.9	23.5	18.9
Current Ratio	1.6	1.9	2.3	2.2	2.2	1.9	2.0	2.2	3.8	4.3
KLSE Price at 31 December (RM) (After adjustment for all bonus issues till 1997)	6.51	7.33	7.93	12.47	12.50	10.90	11.70	11.00	10.80	10.70

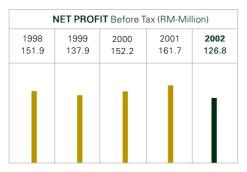
^{*} For 1998 and prior, figure are calculated based on 153 million ordinary shares. 1999 figures are based on weighted average number of shares issued during the year while 2000 and 2001 figures are based on number of shares net of treasury shares.

** 1999, 2000 and 2001 figures based on number of shares net of treasury shares.



Financial Highlights













EARNINGS PER SHARE Post-Tax (RM)									
1998 0.75	1999 0.91	2000 0.72	2001 0.83	2002 0.67					

SHARE HOLDERS' FUNDS (RM-Million)								
1998 380.9	1999 396.4	2000 424.0	2001 536.9	2002 539.8				



	2001	2002
1. Excise Duties	35.8%	37.0%
2. Sales, Distribution & Administration Costs	27.3%	31.0%
3. Profit after Taxation	15.0%	12.1%
4. Raw Materials & Packaging Costs	10.1%	9.4%
5. Employees' Costs	4.3%	4.2%
6. Depreciation	3.3%	3.3%
7. Taxation	4.2%	3.0%





















Financial Results

- 48 Directors' Report
- 54 Statement By Directors
- 54 Statutory Declaration
- 55 Auditors' Report
- 56 Income Statements
- 57 Balance Sheets
- 58 Statement Of Changes In Equity
 Of The Group
- 59 Statement Of Changes In Equity Of The Company
- 60 Consolidated Statement Of Cash Flows Of The Group
- 61 Statement Of Cash Flows Of The Company
- 62 Notes To The Financial Statements



Directors' Report

The directors have pleasure in presenting their report and the audited financial statements of the Group and of the Company for the financial year ended 31 December 2002.

PRINCIPAL ACTIVITIES

The principal activities of the Group and the Company are the production of beer, stout, shandy and non-alcoholic beverages for distribution in the home market and for export. There have been no significant changes in the nature of the principal activities during the financial year.

RESULTS FOR THE YEAR

	GROUP RM '000	COMPANY RM '000
Operating profit	124,660	83,456
Dividend from subsidiary	-	108,900
Share of results of associated company	2,170	-
Profit before taxation	126,830	192,356
Taxation	(24,979)	(45,000)
Profit for the year after taxation	101,851	147,356

There were no material transfers to or from reserves or provisions during the financial year, other than as disclosed in the Statements of Changes in Equity.

In the opinion of the directors, the results of the operations of the Group and of the Company during the financial year have not been substantially affected by any item, transaction or event of a material and unusual nature.

HOLDING COMPANY

The directors consider Carlsberg Asia Pte Ltd, a company incorporated in the Republic of Singapore, as the holding and ultimate holding company. Carlsberg Asia Pte Ltd is a joint venture company whose ultimate owners are Carlsberg Breweries A/S, a company incorporated in Denmark, and Chang Beverages Pte Ltd, a company incorporated in Thailand.

DIVIDENDS

Dividends paid by the Company since 31 December 2001 were as follows:

	GROUP/COMPANY RM '000
In respect of the financial year ended 31 December 2001:	
A final dividend of 15 sen per share less tax	16,453
A special dividend of 50 sen per share, tax exempt	76,171
In respect of the financial year ended 31 December 2002:	
An interim dividend of 10 sen per share less tax	10,980
	103,604



DIVIDENDS (contd.)

The directors propose the payment of the following final dividends in respect of the financial year ended 31 December 2002:

- (a) a final dividend of 15 sen per share less tax, amounting to RM16,475,400; and
- (b) a special dividend of 50 sen per share, tax exempt, amounting to RM76,275,000.

The amounts stated in respect of proposed dividends have been calculated based on the number of shares entitled to such dividends at the latest practicable date, inclusive of 31,000 shares issued pursuant to options exercised subsequent to the balance sheet date.

EMPLOYEES' SHARE OPTION SCHEME

At an Extraordinary General Meeting held on 23 April 1998, the shareholders of the Company approved the establishment of an Employees' Share Option Scheme ("the Scheme") for eligible employees of the Group. The Securities Commission, the Kuala Lumpur Stock Exchange and the (then) Registrar of Companies approved the Scheme on 19 June 1998, 30 September 1998 and 26 October 1998 respectively.

The main features of the Scheme are as follows:

- (a) Eligible employees are those employees and full-time executive directors of the Group who are confirmed and with at least twelve calendar months of continuous service in the Group prior to the Date of Offer.
- (b) The aggregate number of new shares to be issued under the Scheme shall not exceed three per cent of the issued and paid-up share capital of the Company.
- (c) The Scheme shall continue to be in force for a duration of five years from 26 October 1998.
- (d) The Scheme shall be administered by the ESOS Committee consisting of such persons as shall be appointed by the Board of Directors from time to time.
- (e) Options shall be granted in multiples of 1,000 shares and no option shall be granted for less than 1,000 shares or more than 100,000 shares to any individual employee.
- (f) Options granted can only be exercised at any time after the third anniversary of the Scheme until the Scheme expires.
- (g) The Option Price shall be the average of the mean open market quotations (calculated at the average of the highest and lowest prices as traded on the Kuala Lumpur Stock Exchange (KLSE) for the day) of the shares as shown in the daily official list issued by the KLSE for the five market days immediately preceding the Date of Offer, and in no event be less than the par value of the shares.
- (h) The new shares to be allotted upon exercise of any of the options will upon allotment rank pari passu in all respects with the then existing issued shares of the Company except for dividends or distributions the entitlement date of which is prior to the date of exercise of the option, and will be subject to all the provisions of the Articles of Association of the Company relating to transfer, transmission and otherwise.

EMPLOYEES' SHARE OPTION SCHEME (contd.)

Pursuant to the Scheme, as of 31 December 2002, options to subscribe for 1,265,000 ordinary shares of RM1.00 each in the Company had been granted to eligible employees of the Group. Of this total, an alternate director had been granted options to subscribe for 27,000 ordinary shares at RM8.09 per share.

As of 31 December 2002, 684,000 ordinary shares of RM1.00 each had been issued at RM8.09 per share for cash, upon exercise of options granted pursuant to the Scheme, of which 20,000 ordinary shares were issued to the alternate director.

Subsequent to 31 December 2002 and as of 14 March 2003 a further 31,000 ordinary shares of RM1.00 each had been issued at RM8.09 per share for cash, upon exercise of options granted pursuant to the Scheme. 7,000 ordinary shares had been issued to an alternate director during the period subsequent to 31 December 2002 and up to 14 March 2003.

DIRECTORS

The names of the directors of the Company in office since the date of the last report and at the date of this report are:

Dato' Jorgen Bornhoft (Executive Chairman)

Chan Hua Eng

Jen. (B) Tan Sri Dato' Mohd. Ghazali bin Dato' Mohd. Seth

Y.A.M. Tunku Naquiyuddin ibni Tuanku Ja'afar

Tan Sri Datuk Asmat bin Kamaludin

Mogens Thomsen

Chin Voon Loong (Alternate director for Mogens Thomsen)

Paul Bergqvist (Appointed on 18.11.02) Michael Iuul (Resigned on 18.11.02)

DIRECTORS' BENEFITS

Neither at the end of the financial year, nor at any time during that year, did there subsist any arrangement to which the Company was a party, whereby directors might acquire benefits by means of the acquisition of shares in, or debentures of, the Company or any other body corporate, other than benefits which might arise from the options to subscribe for ordinary shares in the Company granted pursuant to the Employees' Share Option Scheme.

DIRECTORS' INTERESTS

The following directors who held office at the end of the financial year had, according to the register required to be kept under Section 134 of the Companies Act, 1965, interests in shares in the Company:

		Acquired	Disposed		
Direct interest in the Company	At 1.1.2002	during	during the year		
Y.A.M. Tunku Naquiyuddin ibni					
Tuanku Ja'afar	1,000	-	(1,000)	-	
Chin Voon Loong	-	20,000	-	20,000	
	At date of	Acquired	Disposed		
Indirect interest in the Company	appointment	during the year		At 31.12.2002	
Tan Sri Datuk Asmat bin Kamaludin	4,000	-	-	4,000	



DIRECTORS' INTERESTS (contd.)

Options to subscribe for Ordinary Shares

of RM1.00 each of the Company	At 1.1.2002	Granted	Exercised	At 31.12.2002
Chin Voon Loong	27,000	-	(20,000)	7,000

Since the end of the previous financial year, no director has received or become entitled to receive any benefits (other than a benefit included in the aggregate amount of emoluments received or due and receivable by the directors shown in the financial statements or the fixed salary of a full-time employee of the Company) by reason of a contract made by the Company or a related corporation with any director or with a firm of which the director is a member or with a company in which the director has a substantial financial interest required to be disclosed by Section 169(8) of the Companies Act, 1965.

In accordance with Section 129(2) of the Companies Act, 1965, Mr. Chan Hua Eng and Jen. (B) Tan Sri Dato' Mohd. Ghazali bin Dato' Mohd. Seth retire having attained the age of seventy. The Board recommends that they be re-appointed in accordance with Section 129(6) of the Act.

SHARE CAPITAL

During the financial year, the issued and paid-up capital of the Company was increased from 153,010,000 ordinary shares of RM1.00 each to 153,684,000 ordinary shares of RM1.00 each following the issue of 674,000 shares of RM1.00 each at RM8.09 per share pursuant to the Employees' Share Option Scheme. The share premium arising from this issue amounted to RM4,778,660.

As at 31 December 2002, there were 396,000 unissued shares under options pursuant to the Employees' Share Option Scheme.

SHARE REPURCHASE

Pursuant to the authority granted by an ordinary resolution passed in the Annual General Meeting held on 29 April 1999, the Company had, during the financial year ended 31 December 1999, repurchased 1,165,000 ordinary shares of RM1.00 each through the Kuala Lumpur Stock Exchange, for an aggregate consideration of RM12,042,622, representing an average price of RM10.34 per share. The lowest and highest prices paid for each share were RM9.75 and RM10.60 respectively. The repurchase of shares was financed by internally generated funds.

The shares repurchased are being retained as treasury shares in accordance with Section 67A of the Companies Act, 1965. During the financial year, no additional shares were repurchased and none of the shares previously repurchased were reissued or distributed as share dividends.

MATERIAL LITIGATION

The Company is involved in the following pending litigation matters:

(a) On 30 April 1999, a Statement of Claim was filed in court by Asia Pacific Breweries Limited/Guinness Anchor Berhad against the Company over an advertisement that appeared in certain newspapers. The Company had filed its Statement of Defence and the case is still pending trial.

MATERIAL LITIGATION (contd.)

The solicitors have advised that the Company's prospects of successfully defending the suit are good and any damages arising would occur only in the event of a finding against the Company on liability. The solicitors have advised that they are unable to make an estimate for any damages arising as the outcome of the case and damages arising, if any, are within the discretion of the Court.

(b) On 12 October 1999, the Company filed a Statement of Claim against Guinness Anchor Berhad in respect of their advertisements in the newspapers and other media associating Heineken with the World Cup Golf tournament which was held in Malaysia on 18 to 21 November 1999. The Company had obtained an inter-parte injunction against Guinness Anchor Berhad restraining such advertisements for the duration of the tournament. The case is still pending.

The solicitors have advised that the Company is well positioned to prove liability, damages and other remedies against the defendant at trial. However, the potential financial outcome arising from the suit is not possible to estimate at this time.

OTHER STATUTORY INFORMATION

- (a) Before the income statements and balance sheets of the Company and of the Group were made out, the directors took reasonable steps:
 - (i) to ascertain that proper action had been taken in relation to the writing off of bad debts and the making of provision for doubtful debts and satisfied themselves that all known bad debts had been written off and that adequate provision had been made for doubtful debts; and
 - (ii) to ensure that any current assets which were unlikely to realise their value as shown in the accounting records in the ordinary course of business had been written down to an amount which they might be expected so to realise.
- (b) At the date of this report, the directors are not aware of any circumstances not otherwise dealt with in this report or financial statements of the Company and of the Group which would render:
 - (i) the amount written off for bad debts or the amount of the provision for doubtful debts in the Company and the Group inadequate to any substantial extent;
 - (ii) the values attributed to current assets in the financial statements of the Company and of the Group misleading.
- (c) At the date of this report, the directors are not aware of any circumstances which have arisen which would render adherence to the existing methods of valuation of assets or liabilities of the Company and of the Group misleading or inappropriate.
- (d) At the date of this report, the directors are not aware of any circumstances not otherwise dealt with in this report or financial statements of the Company and of the Group which would render any amount stated in the financial statements misleading.



OTHER STATUTORY INFORMATION (contd.)

- (e) As at the date of this report, there does not exist:
 - (i) any charge on the assets of the Company or of the Group which has arisen since the end of the financial year which secures the liabilities of any other person; or
 - (ii) any contingent liabilities in respect of the Company or of the Group which have arisen since the end of the financial year.
- (f) In the opinion of the directors:
 - (i) no contingent liability or other liability has become enforceable or is likely to become enforceable within the period of twelve months after the end of the financial year which will or may affect the ability of the Company and of the Group to meet their obligations as and when they fall due;
 - (ii) no item, transaction or event of a material and unusual nature has arisen in the interval between the end of the financial year and the date of this report which is likely to affect substantially the results of the operations of the Company or of the Group for the financial year in which this report is made.

AUDITORS

The auditors, Ernst & Young, have expressed their willingness to continue in office.

Signed on behalf of the Board in accordance with a resolution of the Directors.

CHAN HUA ENG

DIRECTOR

DATO' JORGEN BORNHOFT

DIRECTOR

Kuala Lumpur, Malaysia 19 March 2003

Statement By Directors

Pursuant to Section 169(15) of the Companies Act, 1965

We, CHAN HUA ENG and DATO' JORGEN BORNHOFT, being two of the directors of CARLSBERG BREWERY MALAYSIA BERHAD, do hereby state that, in the opinion of the directors, the accompanying financial statements set out on pages 56 to 85 are drawn up in accordance with applicable Approved Accounting Standards in Malaysia and the provisions of the Companies Act, 1965 so as to give a true and fair view of:

- (i) the financial position of the Company and of the Group as at 31 December 2002 and of the results of the business of the Company and of the Group for the year ended on that date;
- (ii) the cash flows of the Company and of the Group for the year ended 31 December 2002.

Signed on behalf of the Board in accordance with a resolution of the Directors

CHAN HUA ENG

DIRECTOR

DATO' JORGEN BORNHOFT

DIRECTOR

Kuala Lumpur, Malaysia 19 March 2003

Statutory Declaration

Pursuant to Section 169(16) of the Companies Act, 1965

I, CHIN VOON LOONG, being the person primarily responsible for the financial management of CARLSBERG BREWERY MALAYSIA BERHAD, do solemnly and sincerely declare that the accompanying financial statements set out on pages 56 to 85 are in my opinion correct and I make this solemn declaration conscientiously believing the same to be true, and by virtue of the provisions of the Statutory Declarations Act, 1960.

Subscribed and solemnly declared by the abovenamed **CHIN VOON LOONG** at Kuala Lumpur in the Federal Territory on 19 March 2003

CHIN VOON LOONG

Before me.

MOHD. RADZI BIN YASIN (No. W327) Commissioner for Oaths

Kuala Lumpur, Malaysia 19 March 2003



54

Auditors' Report

to the members of Carlsberg Brewery Malaysia Berhad

We have audited the accompanying financial statements set out on pages 56 to 85. These financial statements are the responsibility of the Company's directors. Our responsibility is to express an opinion on these financial statements based on our audit.

We conducted our audit in accordance with applicable Approved Standards on Auditing in Malaysia. Those standards require that we plan and perform the audit to obtain reasonable assurance about whether the financial statements are free of material misstatement. An audit includes examining, on a test basis, evidence supporting the amounts and disclosures in the financial statements. An audit also includes assessing the accounting principles used and significant estimates made by the directors, as well as evaluating the overall presentation of the financial statements. We believe that our audit provides a reasonable basis for our opinion.

In our opinion:-

- (a) the financial statements are properly drawn up in accordance with the provisions of the Companies Act, 1965 and applicable Approved Accounting Standards in Malaysia so as to give a true and fair view of:
 - (i) the financial position of the Company and of the Group as at 31 December 2002 and of the results and the cash flows of the Company and of the Group for the year then ended; and
 - (ii) the matters required by Section 169 of the Companies Act, 1965 to be dealt with in the financial statements and consolidated financial statements.
- (b) the accounting and other records and the registers required by the Act to be kept by the Company and by its subsidiaries have been properly kept in accordance with the provisions of the Act.

We are satisfied that the financial statements of the subsidiaries that have been consolidated with the financial statements of the Company are in form and content appropriate and proper for the purposes of the preparation of the consolidated financial statements and we have received satisfactory information and explanations required by us for those purposes.

The Auditors' Reports on the financial statements of the subsidiaries were not subject to any qualification and did not include any comment required to be made under Section 174(3) of the Act.

ERNST & YOUNG AF: 0039 Chartered Accountants

Sukanta Kumar Dutt 1556/08/04(J)

Partner

Kuala Lumpur, Malaysia 19 March 2003

Income Statements

for the year ended 31 December 2002

		GRO	OUP	COMP	PANY
		2002	2001	2002	2001
	Note	RM '000	RM '000	RM '000	RM '000
					As restated
REVENUE	3	838,783	841,113	526,485	527,343
COST OF SALES	4	(592,562)	(538,938)	(442,447)	(431,683)
GROSS PROFIT		246,221	302,175	84,038	95,660
Other operating income		10,235	12,282	9,151	9,026
Sales & distribution costs		(114,363)	(124,667)	(122)	(253)
Administrative expenses		(16,637)	(17,485)	(8,515)	(10,998)
Other operating expenses		(796)	(12,365)	(1,096)	(12,374)
OPERATING PROFIT		124,660	159,940	83,456	81,061
DIVIDEND FROM SUBSIDIARY COMPANY SHARE OF RESULTS OF		-	-	108,900	99,000
ASSOCIATED COMPANY		2,170	1,730	-	-
PROFIT BEFORE TAXATION	5	126,830	161,670	192,356	180,061
TAXATION	8	(24,979)	(35,700)	(45,000)	(48,920)
PROFIT AFTER TAXATION		101,851	125,970	147,356	131,141
BASIC EARNINGS PER SHARE - pre tax (sen) - post tax (sen)	10	83.3 66.9	106.5 83.0	126.3 96.8	118.6 86.4
FULLY DILUTED EARNINGS PER SHAFT - pre tax (sen) - post tax (sen)	RE 10	83.2 66.8	106.3 82.8	126.2 96.7	118.4 86.2

Balance Sheets

as at 31 December 2002

		GRO	OUP	COMPANY		
		2002	2001	2002	2001	
	Note	RM '000	RM '000	RM '000	RM '000	
			As restated		As restated	
ASSETS EMPLOYED:						
PROPERTY, PLANT AND EQUIPMENT	11	200,818	211,591	183,165	188,522	
SUBSIDIARY COMPANIES	12	<u>-</u>	-	1,909	1,909	
ASSOCIATED COMPANY	13	13,570	8,341	10,940	6,340	
MARKETABLE SECURITIES	14	1,733	1,733	1,733	1,733	
CURRENT ASSETS						
Inventories	15	28,600	41,018	17,774	17,428	
Trade Receivables	16	125,796	101,537	-	-	
Other Receivables	17	18,278	17,570	33,203	11,505	
Bank balances and deposits	18	266,948	288,671	252,946	266,947	
•			,	·	·	
		439,622	448,796	303,923	295,880	
CURRENT LIABILITIES						
Trade Payables	19	36,430	48,867	31,281	41,083	
Other Payables	20	56,218	40,165	28,029	49,948	
Taxation		8,930	30,498	9,522	20,070	
		101,578	119,530	68,832	111,101	
NET CURRENT ASSETS		338,044	329,266	235,091	184,779	
		FF 4 40F	550.004	400.000	000.000	
		554,165	550,931	432,838	383,283	
FINANCED BY:						
SHARE CAPITAL	21	153,684	153,010	153,684	153,010	
	- ·	,	127,5.5	,		
RESERVES	22	398,140	395,930	276,813	228,282	
		551,824	548,940	430,497	381,292	
TREASURY SHARES	23	(12,043)	(12,043)	(12,043)	(12,043)	
SHAREHOLDERS' EQUITY		539,781	536,897	418,454	369,249	
DEFERRED TAXATION	24	14,384	14,034	14,384	14,034	
		554,165	550,931	432,838	383,283	

The annexed notes form an integral part of these financial statements.

Statement Of Changes In Equity Of The Group

for the year ended 31 December 2002

GROUP	Note	Share capital RM '000	Share premium RM '000	Exchange reserve RM '000	Capital reserve RM '000	Treasury shares RM '000	General reserve RM '000	Retained earnings RM '000	Total RM '000
At 1 January 2001 As previously reported		153,000	-	908	10,524	(12,043)	5,766	265,771	423,926
Prior period adjustment	[Notes 2(a), 2(d) and 9]	-	-	-	-	-	-	71,059	71,059
As restated		153,000	-	908	10,524	(12,043)	5,766	336,830	494,985
Exchange differences		-	-	(2,148)	-	-	-	-	(2,148)
Issue of ordinary shares pursuant to Employees'									
Share Option Scheme	е	10	71	-	-	-	-	-	81
Profit for the year		-	-	-	-	-	-	125,970	125,970
Dividends As previously reported		-	-	-	-	-	-	(103,410)	(103,410)
Prior period adjustment	[Notes 2(a), 2(d) and 9]	-	-	-	-	-	-	21,419	21,419
As restated	9	-	-	-	-	-	-	(81,991)	(81,991)
At 31 December 2001		153,010	71	(1,240)	10,524	(12,043)	5,766	380,809	536,897
Exchange differences		-	-	(816)	-	-	-	-	(816)
Issue of ordinary shares pursuant to Employee	es'								
Share Option Scheme	е	674	4,779	-	-	-	-	-	5,453
Profit for the year		-	-	-	-	-	-	101,851	101,851
Dividends	9	-	-	-	-	-	-	(103,604)	(103,604)
At 31 December 2002		153,684	4,850	(2,056)	10,524	(12,043)	5,766	379,056	539,781

Statement Of Changes In Equity Of The Company

for the year ended 31 December 2002

COMPANY	Note	Share capital RM '000	Share premium RM '000	Capital reserve RM '000	Treasury shares RM '000	General reserve RM '000	Retained earnings RM '000	Total RM '000
A. 4. 1								
At 1 January 2001 As previously reported		153,000		6,593	(12,043)	5,766	166,923	320,239
Prior period adjustment	[Notes 2(a),	133,000	_	0,333	(12,043)	3,700	100,323	320,233
postou dujuotistosit	2(d) and 9]	_	-	-	-	-	(221)	(221)
As restated		153,000	-	6,593	(12,043)	5,766	166,702	320,018
Issue of ordinary shares								
pursuant to Employees'								
Share Option Scheme		10	71	-	-	-	-	81
Profit for the year								
As previously reported		-	-	-	-	-	138,269	138,269
Prior period adjustment	[Notes 2(a),							
	2(d) and 9]	-	-	-	-	-	(7,128)	(7,128)
As restated		-	-	-	-	-	131,141	131,141
Dividends								
As previously reported		-	-	-	-	-	(103,410)	(103,410)
Prior period adjustment	[Notes 2(a),							
	2(d) and 9]	-	-	-	-	-	21,419	21,419
As restated	9		-	-	-	-	(81,991)	(81,991)
At 31 December 2001		153,010	71	6,593	(12,043)	5,766	215,852	369,249
Issue of ordinary shares pursuant to Employees'								
Share Option Scheme		674	4,779	-	-	-	-	5,453
Profit for the year		-	-	-	-	-	147,356	147,356
Dividends	9					<u>-</u> _	(103,604)	(103,604)
At 31 December 2002		153,684	4,850	6,593	(12,043)	5,766	259,604	418,454

Consolidated Statement Of Cash Flows Of The Group

for the year ended 31 December 2002

	2002 RM '000	2001 RM '000
CASH FLOWS FROM OPERATING ACTIVITIES		
Profit before taxation	126,830	161,670
Adjustments for:		
Interest income	(7,859)	(8,796)
Dividend income	(50)	(50)
Share of profit of associated company	(2,170)	(1,730)
(Write-back) / provision for diminution in value of		
investment in associated company	(4,600)	4,600
Depreciation	27,754	27,952
(Write-back) / provision of doubtful debts	(2,173)	4,172
Gain on disposal of property, plant and equipment	(2,299)	(3,436)
Operating profit before working capital changes	135,433	184,382
Working capital changes:		
Receivables	(22,794)	(574)
Inventories	12,418	6,165
Payables	3,616	(6,385)
Cash generated from operations	128,673	183,588
Taxation paid	(46,197)	(30,384)
Net cash generated from operating activities	82,476	153,204
CASH FLOWS FROM INVESTING ACTIVITIES		
Interest income	7,859	8,796
Dividend income - associated company	725	-
- others	50	50
Proceeds from disposal of property, plant and equipment	6,224	3,516
Purchase of property, plant and equipment	(20,906)	(44,152)
Net cash used in investing activities	(6,048)	(31,790)
CASH FLOWS FROM FINANCING ACTIVITIES		
Proceeds from exercise of share options	5,453	81
Dividends paid	(103,604)	(81,991)
Net cash used in financing activities	(98,151)	(81,910)
NET (DECREASE) / INCREASE IN CASH AND CASH EQUIVALENTS	(21,723)	39,504
CASH AND CASH EQUIVALENTS AT BEGINNING OF YEAR	288,671	249,167
CASH AND CASH EQUIVALENTS AT END OF YEAR 18	266,948	288,671

The annexed notes form an integral part of these financial statements.



Statement Of Cash Flows Of The Company

for the year ended 31 December 2002

	2002 RM '000	2001 RM '000
		As restated
CASH FLOWS FROM OPERATING ACTIVITIES Profit before taxation	192,356	180,061
Adjustments for:	22,503	22 720
Depreciation Interest income	(7,360)	22,738 (8,122)
Dividend income	(109,675)	(99,050)
(Write-back) / provision for diminution in value of	(100,010,	(00,000,
investment in associated company	(4,600)	4,600
Gain on disposal of property, plant and equipment	(236)	(674)
Operating profit before working capital changes	92,988	99,553
Working capital changes:		
Receivables	(21,698)	(575)
Inventories	(346)	1,523
Payables	(31,721)	(8,867)
Cash generated from operations	39,223	91,634
Taxation paid	(24,706)	(14,304)
Net cash generated from operating activities	14,517	77,330
CASH FLOWS FROM INVESTING ACTIVITIES		
Interest income	7,360	8,122
Dividend income - subsidiary company	78,408	71,280
- associated company	725	-
- others	50	5 0
Proceeds from disposal of property, plant and equipment	257	680
Transfer of property, plant and equipment to a subsidiary company	76	-
Purchase of property, plant and equipment	(17,243)	(35,233)
Net cash generated from investing activities	69,633	44,899
CASH FLOWS FROM FINANCING ACTIVITIES		
Proceeds from exercise of share options	5,453	81
Dividends paid	(103,604)	(81,991)
	/	
Net cash used in financing activities	(98,151)	(81,910)
NET (DECREASE) / INCREASE IN CASH AND CASH EQUIVALENTS	(14,001)	40,319
CASH AND CASH EQUIVALENTS AT BEGINNING OF YEAR	266,947	226,628
CASH AND CASH EQUIVALENTS AT END OF YEAR 18	252,946	266,947

The annexed notes form an integral part of these financial statements.

Notes To The Financial Statements

1. CORPORATE INFORMATION

The principal activities of the Group and the Company are the production of beer, stout, shandy and non-alcoholic beverages for distribution in the home market and for export. There have been no significant changes in the nature of the principal activities during the financial year.

The Company is a public limited liability company, incorporated and domiciled in Malaysia, and is listed on the Main Board of the Kuala Lumpur Stock Exchange. The registered office of the Company is located at No. 55, Persiaran Selangor, Section 15, 40200 Shah Alam, Selangor Darul Ehsan.

The directors consider Carlsberg Asia Pte Ltd, a company incorporated in the Republic of Singapore, as the holding and ultimate holding company. Carlsberg Asia Pte Ltd is a joint venture company whose ultimate owners are Carlsberg Breweries A/S, a company incorporated in Denmark, and Chang Beverages Pte Ltd, a company incorporated in Thailand.

The numbers of employees in the Group and in the Company (including executive directors) at the end of financial year were 637 (2001: 662) and 292 (2001: 315) respectively.

The financial statements were authorised for issue by the Board of Directors in accordance with a resolution of the directors on 13 March 2003.

2. SIGNIFICANT ACCOUNTING POLICIES

(a) Basis of Preparation of Financial Statements, and Changes in Accounting Policies

The financial statements of the Company and of the Group are prepared under the historical cost convention modified to include the revaluation of certain property, plant and equipment, and comply with applicable Approved Accounting Standards issued by the Malaysian Accounting Standards Board (MASB). The Company and the Group have applied certain transitional provisions as allowed under MASB Standard No.15, 'Property, Plant and Equipment', by virtue of which a reporting enterprise is allowed to retain revalued amounts on the basis of previous revaluations (subject to continuity in depreciation policy and the requirement to write an asset down to its recoverable amount), if it does not further revalue such assets.

In the preparation of the financial statements, the Company and the Group have adopted the following Approved Accounting Standards that became applicable during the year:

MASB Standard No.19, 'Events After the Balance Sheet Date'

MASB Standard No.20, 'Provisions, Contingent Liabilities and Contingent Assets'

MASB Standard No.22, 'Segment Reporting'

MASB Standard No.23, 'Impairment of Assets'

MASB Standard No.24, 'Financial Instruments: Disclosure and Presentation'

Other than additional requirements for presentation and disclosure, the accounting effects arising are as disclosed in the Statements of Changes in Equity, as prior period adjustments.

The effects are summarised as follows:

(i) liability previously recognised for dividends proposed but not yet approved as of the balance sheet date, of RM92,478,000 as at 31 December 2001, has been extinguished from the comparative income statement and comparative balance sheet as at that date.



(a) Basis of Preparation of Financial Statements, and Changes in Accounting Policies (contd.)

- (ii) the dividends proposed and subsequently approved for payment have been shown as distribution in the year that they were so approved, and based on amounts actually paid, i.e. including amounts paid on shares issued upon the exercise of options, based on their entitlements. Accordingly, the Statements of Changes in Equity show dividends paid in the comparative period, and retained earnings as at 1 January 2001 and 31 December 2001 adjusted for the period in which the respective dividends became payable.
- (iii) consequent upon the change in accounting policy affecting when a liability proposed dividends is to be recognised, the Company's recognition of dividend income has been changed to exclude the recognition of dividends proposed by subsidiaries subsequent to the balance sheet date.

Accordingly, the Company's income statement has been incorporated for the following effects:

	2002 RM '000	2001 RM '000
Dividende from aubeidiem		
Dividends from subsidiary		
Previously recognised in 2001 (2000)		
adjusted and recognised in 2002 (2001)	108,900	99,000
Tax thereon	(30,492)	(27,720)
Net effect	78,408	71,280

As a result, the after-tax effect on the comparative income statement of the Company, i.e. for the 2001 financial year, has been a reduction of RM7.128 million.

(b) Basis of Consolidation

The consolidated financial statements incorporate the financial statements of the Company and all its subsidiary companies for the year to 31 December. The results of subsidiary companies acquired or disposed of are included in the consolidated financial statements from the date of acquisition or up to the date of disposal.

(c) Property, Plant and Equipment, and Depreciation

Property, plant and equipment are stated at cost modified by the revaluation of certain land and buildings, less accumulated depreciation and amortisation.

Freehold land is not depreciated.

Leasehold land is depreciated over the periods of the leases ranging from 43 to 99 years.

Depreciation on other property, plant and equipment is calculated on the original cost or subsequent valuation of property, plant and equipment and is charged on a straight line basis at varying rates to write off assets over their estimated economic lives. The principal annual depreciation rates applied are as follows:

Buildings - 2 %

Plant and machinery - at rates varying from 5% to 20%

Furniture and equipment - 20% Motor vehicles - 20%

(c) Property, Plant and Equipment, and Depreciation (contd.)

Upon the disposal of an item of property, plant or equipment, the difference between the net disposal proceeds and the net carrying amount is charged or credited to the income statement and any attributable portion of the revaluation surplus is taken directly to retained profits.

(d) Dividends - prior period adjustment

In previous financial years, dividends proposed by the directors at the time of adoption of the financial statements were accrued as a liability as of the balance sheet date. However, MASB Standard No.19, 'Events After the Balance Sheet Date', does not allow recognition of proposed dividends as a liability until such time the obligation to pay is established.

MASB Standard No.19 becomes operative for financial statements covering financial periods beginning or after 1 July 2001.

Dividends from long term investments, and in respect of the Company, from subsidiary and associated companies, are therefore now recognised in the income statement upon the right to receipt of such dividends being established.

The effects of adoption of MASB Standard No.19 on proposed dividends are set out in the Statements of Changes in Equity and in Note 2(a) to the financial statements.

(e) Inventories

Inventories are stated at the lower of cost and net realisable value. Cost is determined on a weighted average basis. Cost includes the actual cost of materials and incidentals in bringing the inventories into store, and for finished goods and work-in-progress, also includes labour and attributable production overheads. In arriving at net realisable value, due allowance is made for all obsolete and slow moving items.

(f) Provision for Doubtful Debts

Known bad debts are written off and provisions are made for debts, individually reviewed by customer accounts or categories and identified as doubtful.

(g) Foreign Currencies

<u>Transactions in Foreign Currencies</u>

Transactions in foreign currencies are recorded at the rates of exchange prevailing at the dates of the respective transactions and where settlement has not taken place at the balance sheet date, the balances are translated at approximate rates then prevailing. Exchange differences arising are taken to the income statement.

<u>Translation of Foreign Currency Financial Statements</u>

The Group's share of net assets and results of foreign associated companies are translated at rates of exchange ruling at the balance sheet date. The translation differences arising are taken to Exchange Reserve.

(g) Foreign Currencies (contd.)

The principal exchange rates used for every unit of foreign currency ruling at the balance sheet date are as follows:

	2002 RM	2001 RM
Danish Kroner (DKK) Euro Dollar (EUR)	0.534 3.039	0.452 3.360
United States Dollar (USD) Singapore Dollar (SGD)	3.800 2.127	3.800 2.059
Sri Lanka Rupee (RS)	0.038	0.041

(h) Revenue recognition

(i) Sale of goods

Revenue is recognised when the significant risks and rewards of ownership of the goods have passed to the buyer.

(ii) Interest and rental income

Interest income and rental income are recognised on an accrual basis.

(i) Retirement Benefits

Retirement benefits are paid to employees by way of contracted monthly contributions to the statutory Employees Provident Fund over and above the minimum statutory contributions, or to an approved, separately funded defined contribution scheme. Contributions are charged to the income statement as and when the obligations arise.

(j) Deferred Taxation

Deferred taxation is provided for by the liability method on the difference between the net book value of assets eligible for capital allowances and the tax written down value of those assets, and on other timing differences existing at the balance sheet date expected to crystallise in the foreseeable future. No account is taken in respect of timing differences giving rise to a deferred tax benefits that may be realised in the future.

(k) Subsidiary Companies

The consolidated financial statements include the financial statements of the Company and all its subsidiaries. Subsidiaries are those companies in which the Group has a long term equity interest and where it has power to exercise control over the financial and operating policies so as to obtain benefits therefrom.

Subsidiaries are consolidated using the acquisition method of accounting. Under the acquisition method of accounting, the results of subsidiaries acquired or disposed of during the year are included in the consolidated income statement from the effective date of acquisition or up to the effective date of disposal, as appropriate. The assets and liabilities of a subsidiary are measured at their fair values at the date of acquisition and these values are reflected in the consolidated balance sheet. The difference between the cost of an acquisition and the fair value of the Group's share of the net assets of the acquired subsidiary at the date of acquisition is included in the consolidated balance sheet as goodwill or negative goodwill arising on consolidation.

(k) Subsidiary Companies (contd.)

Intragroup transactions, balances and resulting unrealised gains are eliminated on consolidation and the consolidated financial statements reflect external transactions only. Unrealised losses are eliminated on consolidation unless costs cannot be recovered.

Investments in subsidiary companies are stated in the financial statements of the Company at cost unless, in the opinion of the directors, there has been a permanent diminution in value, in which case an appropriate provision is made.

(I) Associated Companies

An associated company is defined as a company, not being a subsidiary company, in which the Group has a long term interest of not less than 20% of the equity and in whose financial and operating policy decisions the Group exercises significant influence.

Investments in associated companies are stated in the financial statements of the Company at cost unless, in the opinion of the directors, there has been a permanent diminution in value, in which case an appropriate provision is made. The Group equity accounts for its share of post-acquisition results and reserves of associated companies.

(m) Long Term Investments

Long term investments are stated at cost unless in the opinion of the directors there has been a permanent diminution in value, in which case provision is made for the diminution in value.

(n) Cash and Cash Equivalents

The statements of cash flow, prepared using the indirect method, classify changes in cash and cash equivalents according to operating, investing and financing activities. For the purposes of the cash flow statements, cash and cash equivalents comprise cash on hand and at bank, deposits with licensed financial institutions, and short-term, highly liquid investments that are readily convertible to known amounts of cash and which are not subject to significant risk of changes in value.

(o) Impairment of Assets

At each balance sheet date, the Group reviews the carrying amounts of its assets (other than inventories, deferred tax assets, assets arising from employee benefits and financial assets which are reviewed pursuant to the relevant accounting policies) to determine whether there is any indication that those assets have suffered an impairment loss. If any such indication exists, impairment is measured by comparing the carrying values of the assets with their recoverable amounts. Recoverable amount is the higher of net selling price and value in use, which is measured by reference to discounted future cash flows. Recoverable amounts are estimated for individual assets or, if it is not possible, for the cash-generating unit to which the asset belongs.

An impairment loss is charged to the income statement immediately, unless the asset is carried at revalued amount. Any impairment loss of a revalued asset is treated as a revaluation decrease to the extent of any available previously recognised revaluation surplus for the same asset.

(o) Impairment of Assets (contd.)

Reversal of impairment losses recognised in prior years is recorded when there is an indication that the impairment losses recognised for the asset no longer exist or have decreased. The reversal is recognised to the extent of the carrying amount of the asset that would have been determined (net of amortisation and depreciation) had no impairment loss been recognised. The reversal is recognised in the income statement immediately, unless the asset is carried at revalued amount. A reversal of an impairment loss on a revalued asset is credited directly to revaluation surplus. However, to the extent that an impairment loss on the same revalued asset was previously recognised as an expense in the income statement, a reversal of that impairment loss is recognised as income in the income statement.

(p) Financial Instruments

Financial instruments are recognised in the balance sheet when the Group has become a party to the contractual provisions of the instrument.

Financial instruments are classified as liabilities or equity in accordance with the substance of the contractual arrangement. Interest, dividends, gains and losses relating to a financial instrument classified as a liability, are reported as expense or income. Distributions to holders of financial instruments classified as equity are charged directly to equity. Financial instruments are offset when the Group has a legally enforceable right to offset and intends to settle either on a net basis or to realise the asset and settle the liability simultaneously.

(i) Marketable Securities

The Group does not own any marketable securities other than those held as long term investments.

(ii) Trade Receivables

Trade receivables are carried at anticipated realisable values. Bad debts are written off when identified. An estimate is made for doubtful debts based on a review of outstanding amounts as at the balance sheet date, 31 December, see Note 2(f).

(iii) Trade Payables

Trade payables are stated at cost which is the fair value of the consideration to be paid in the future for goods and services received.

(iv) Equity Instruments

Ordinary shares are classified as equity. The transaction costs of an equity transaction, other than in the context of a business combination, are accounted for as a deduction from equity, net of tax. Equity transaction costs comprise only those incremental external costs directly attributable to the equity transaction which would otherwise have been avoided.

Dividends on ordinary shares are recognised in equity in the period in which they are declared.

When the share capital of the Company is repurchased, the consideration paid, including any attributable transaction costs is presented as a change in equity. Repurchased shares are classified as treasury shares and presented as a deduction from equity. No gain or loss is recognised in the income statement on the sale, re-issuance or cancellation of treasury shares. Consideration received is presented in the financial statements as a change in equity.

3. REVENUE

 $Revenue\ represents\ the\ value\ of\ the\ gross\ sales\ of\ goods\ less\ returns,\ discounts\ and\ sales\ tax.$

4. COST OF SALES

Cost of sales represents cost of inventories sold.

5. PROFIT BEFORE TAXATION

7.110.111 22.10112 17.501.110.11		GR	OUP	COMPANY	
		2002	2001	2002	2001
	Note	RM '000	RM '000	RM '000	RM '000
					As restated
This is stated after charging					
/(crediting):-					
Staff costs	6	34,269	34,859	19,745	20,144
Non-executive directors'					
remuneration	7	208	208	208	208
Auditors' remuneration					
- statutory audit		74	7 4	53	53
- other services		10	14	10	7
Depreciation of property, plant					
and equipment		27,754	27,952	22,503	22,738
(Write-back) /provision for					
doubtful debts		(2,173)	4,172	-	-
Rent of land and buildings		333	373	-	-
Staff retirement benefits		751	715	427	406
(Write-back) / provision for					
diminution in value of investment					
in associated company		(4,600)	4,600	(4,600)	4,600
Dividend income from					
- subsidiary company		-	-	(108,900)	(99,000)
- associated company		-	-	(725)	-
- marketable security (tax exempt)					
- quoted in Malaysia		(50)	(50)	(50)	(50)
Rental income					
- subsidiary company		-	-	(780)	(180)
- third parties		(27)	-	-	-
Gain on disposal of property,					
plant and equipment		(2,299)	(3,436)	(236)	(674)
Interest income		(7,859)	(8,796)	(7,360)	(8,122)

6. STAFF COSTS

Included in staff costs of the Company are executive directors' remuneration amounting to RM1,485,000 (2001 : RM2,027,000) as further disclosed in Note 7.



7. DIRECTORS' REMUNERATION

The aggregate remuneration of the Directors of the Company is as follows:

	2002		20	01
	Executive directors RM '000	Non- executive directors RM '000	Executive directors RM '000	Non- executive directors RM '000
Total remuneration: Fees Benefits-in-kind Other emoluments	37 148 1,300	208 - -	35 325 1,667	208 - -
	1,485	208	2,027	208

The number of directors of the Company whose total remuneration fell within the respective ranges tabulated below, were as follows:

		Number of Directors			
	20	2002		01	
	Executive directors	Non- executive directors	Executive directors	Non- executive directors	
Range of Remuneration (RM)					
Less than 50,000	-	7	-	6	
400,001 - 450,000	1	-	1	-	
500,001 - 550,000	-	-	1	-	
900,001 - 950,000	1	-	_	-	
1,000,001-1,050,000	-	-	1	-	
	2	7	3	6	

8. TAXATION

		GRO	OUP	COMPANY	
		2002 RM '000	2001 RM '000	2002 RM '000	2001 RM '000
					As restated
Malaysian taxation based on					
results for the year		28,600	34,500	45,842	50,492
Transfer to deferred taxation		350	1,200	350	1,200
		28,950	35,700	46,192	51,692
Tax effect of prior year adjustment	[Notes 2(d)(i) and 9]		-	_	(2,772)
		28,950	35,700	46,192	48,920
Malaysian tax expenses of prior	ryear	(3,971)	-	(1,192)	-
		24,979	35,700	45,000	48,920

The effective tax rates of the Company and of the Group are lower than the statutory tax rate as the Company is entitled to claim reinvestment allowances.

9. DIVIDENDS

Interim dividend of 10 sen per share less tax (2001: 10 sen per share

Final dividends:

less tax)

Approved in 2002 in respect of 2001

- final 15 sen per share less tax
- special 50 sen per share tax exempt

Approved in 2001 in respect of 2000

- final 15 sen per share less tax
- special 50 sen per share less tax

20	02	20	01
RM '000	Sen per share	RM '000	Sen per share
		As re:	stated
10,980	7.2	10,932	7.2
16,453 76,171	10.8 50.0		
-	-	16,398 54,661	10.8 36.0
103,604	68.0	81,991	54.0

GROUP/COMPANY

The following final dividends in respect of the year ended 31 December 2002 will be proposed for shareholder's approval at the forthcoming Annual Genaral Meeting:

- (a) a final dividend of 15 sen per share less tax, amounting to RM16,475,400; and
- (b) a special dividend of 50sen per share, tax exempt, amounting to RM76,275,000.

The financial statements for the current financial year do not reflect this proposed dividend. Such dividend, if approved by the shareholders will be accounted for in shareholders' equity as an appropriation of retained profits in the financial year ending 31 December 2003.

In previous financial years, dividends proposed by the Directors subsequent to the balance sheet date and prior to issue of the financial statements were accrued as a liability as of the balance sheet date. The Group has now adopted the applicable recommendation in Malaysian Accounting Standards Board (MASB) Standard No. 19, 'Events After the Balance Sheet Date', by which such dividends proposed subsequent to the balance sheet date have not been stated as a liability as of the balance sheet date. The effects of this change in accounting policy are set out in Note 2(a) and 2(d) and the Statements of Changes in Equity.

10. EARNINGS PER ORDINARY SHARE

(a) Basic earnings per share

Basic earnings per share of the Group has been computed by dividing the net profit before and after tax by the weighted average number of shares in issue during the financial year. For the purposes of this computation, the number of shares repurchased and held as treasury shares has been excluded from the number of shares in issue.

10. EARNINGS PER ORDINARY SHARE (contd.)

(a) Basic earnings per share (contd.)

•	GROUP		COMP	PANY
	2002	2001	2002	2001
				As restated
Profit before taxation (RM '000)	126,830	161,670	192,356	180,061
Profit after taxation (RM '000)	101,851	125,970	147,356	131,141
Weighted average number of				
ordinary shares in issue ('000)	152,293	151,835	152,293	151,835
Basic earnings per share				
- pre tax (sen)	83.3	106.5	126.3	118.6
- post tax (sen)	66.9	83.0	96.8	86.4

(b) Diluted earnings per share

For diluted earnings per share, the weighted number of ordinary shares in issue has been adjusted to assume conversion of all options on 1 January 2002 or the first date exercisable, whichever is later; the number of shares repurchased and held as treasury shares has been excluded from the number of shares in issue.

Diluted earnings per share is calculated by dividing the net profit attributable to ordinary shareholders by the weighted average number of ordinary shares outstanding during the financial year, adjusted for the effects of dilutive options as described in the preceeding paragraph.

	GROUP		СОМР	PANY
	2002	2001	2002	2001
				As restated
Profit before taxation (RM '000)	126,830	161,670	192,356	180,061
Profit after taxation (RM '000)	101,851	125,970	147,356	131,141
Weighted average number of				
ordinary shares in issue ('000)	152,293	151,835	152,293	151,835
Adjustment for share options ('000)	152	238	152	238
Weighted average number of				
ordinary shares for diluted				
earnings per share ('000)	152,445	152,073	152,445	152,073
Diluted earnings per share				
- pre tax (sen)	83.2	106.3	126.2	118.4
- post tax (sen)	66.8	82.8	96.7	86.2
Weighted average number of ordinary shares in issue ('000) Adjustment for share options ('000) Weighted average number of ordinary shares for diluted earnings per share ('000) Diluted earnings per share - pre tax (sen)	152,293 152 152,445 83.2	151,835 238 152,073	152,293 152 152,445	151,835 238 152,073

11. PROPERTY, PLANT AND EQUIPMENT

	Freehold	Long term leasehold	Short term leasehold		Fı	ırniture, off	ice		
	land and	land and	land and	Plant and	Motor e	quipment ar	nd Assets	Tot	
OBOUR	buildings	buildings	buildings	machinery	vehicles	others	in-progress	2002	2001
GROUP	RM'000	RM'000	RM'000	RM'000	RM'000	RM'000	RM'000	RM'000	RM'000
COST AND VALUATION									
At 1 January	23,763	58,945	467	290,178	21,638	39,661	1,095	435,747	399,251
Additions	-	1,485	-	3,212	3,360	2,527	10,322	20,906	44,152
Transfers	-	2,113	-	9,235	-	69	(11,417)	-	-
Disposals	(4,418)	-	-	(295)	(3,829)	(984)	-	(9,526)	(7,656)
At 31 December	19,345	62,543	467	302,330	21,169	41,273	-	447,127	435,747
ACCUMULATED DEPRECIATION									
At 1 January	927	14,062	68	169,432	9,591	30,076	-	224,156	203,780
Charge for the year	92	1,136	9	18,535	3,766	4,216	-	27,754	27,952
Disposals	(707)	-	-	(275)	(3,640)	(979)	-	(5,601)	(7,576)
At 31 December	312	15,198	77	187,692	9,717	33,313	-	246,309	224,156
NET BOOK VALUE									
At 31 December 2002	19,033	47,345	390	114,638	11,452	7,960	-	200,818	-
At 31 December 2001	22,836	44,883	399	120,746	12,047	9,585	1,095	-	211,591
DEPRECIATION CHARGE									
FOR 2001	95	983	10	19,332	3,394	4,138	-		27,952
ANALYSIS OF COST AND VALUATION									
At 31 December 2002	10.245	44 221	467	202 220	21 160	41 070		420 OOE	
Cost Valuation - 1981	19,345 -	44,221 18,322	467 -	302,330 -	21,169 -	41,273 -	-	428,805 18,322	-
-		· · ·						<u> </u>	
-	19,345	62,543	467	302,330	21,169	41,273	-	447,127	-
At 31 December 2001									
Cost	23,763	40,623	467	290,178	21,638	39,661	1,095	-	417,425
Valuation - 1981	-	18,322	-	-	-	-	-	-	18,322
_	23,763	58,945	467	290,178	21,638	39,661	1,095	-	435,747

Of the land and buildings of the Group, RM17,796,000 (2001: RM18,943,000) is in respect of the net book value of the freehold land, RM9,215,000 (2001: RM9,341,000) is in respect of the net book value of the long term leasehold land and RM141,000 (2001: RM145,000) is in respect of the net book value of short term leasehold land.

11. PROPERTY, PLANT AND EQUIPMENT (contd.)

Freehold land and	Long term leasehold land	Plant and	Motor	Furniture, office equipment and	Assets		tal
buildings RM'000	and buildings RM'000	machinery RM'000	vehicles RM'000	others RM'000	in-progress RM'000	2002 RM'000	2001 RM'000
10.044	FC 101	200 170	2.010	10 500	1.005	205 000	251 210
18,044	-	•	•				351,216
-	•			•			35,233
-							- (4.004)
-	-	(295)	(3/5)	(693)	-	(1,363)	(1,361)
18,044	59,779	302,330	3,112	17,611	-	400,876	385,088
123	13,623	169,432	1,046	12,342	-	196,566	175,183
12	1,084	18,535	603	2,269	-	22,503	22,738
-	-	-	(17)	1	-	(16)	-
-	-	(275)	(375)	(692)	-	(1,342)	(1,355)
135	14,707	187,692	1,257	13,920	-	217,711	196,566
17,909	45,072	114,638	1,855	3,691	-	183,165	-
17,921	42,558	120,746	1,964	4,238	1,095	-	188,522
11	933	19,332	473	1,989	-	-	22,738
40.044	44 457	000.000	0.440	47.044		000 554	
18,044	*	•	•	•			-
-	18,322	-	-	-	-	18,322	-
18,044	59,779	302,330	3,112	17,611	-	400,876	-
18.044	37.859	290.178	3.010	16.580	1.095		366,766
-	18,322	-	-	-	-	-	18,322
18,044	56,181	290,178	3,010	16,580	1,095	-	385,088
	18,044 18,044 - 123 12 135 17,909 17,921 11 18,044 - 18,044 - 18,044	buildings RM'000 and buildings RM'000 18,044 56,181 - 1,485 - 2,113 18,044 59,779 123 13,623 12 124 1,084 135 14,707 17,909 45,072 17,921 42,558 11 933 18,044 41,457 - 18,322 18,044 59,779 18,044 37,859 - 18,322	buildings RM'000 and buildings RM'000 machinery RM'000 18,044 56,181 290,178 - 1,485 3,212 - 2,113 9,235 - (295) 18,044 59,779 302,330 123 13,623 169,432 12 1,084 18,535 - - (275) 135 14,707 187,692 17,909 45,072 114,638 17,921 42,558 120,746 11 933 19,332 18,044 41,457 302,330 - 18,322 - 18,044 59,779 302,330 18,044 37,859 290,178 - 18,322 -	buildings RM'000 and buildings RM'000 machinery RM'000 vehicles RM'000 18,044 56,181 290,178 3,010 - 1,485 3,212 578 - 2,113 9,235 (101) - (295) (375) 18,044 59,779 302,330 3,112 123 13,623 169,432 1,046 12 1,084 18,535 603 - - (17) - - (275) (375) 135 14,707 187,692 1,257 17,909 45,072 114,638 1,855 17,921 42,558 120,746 1,964 11 933 19,332 473 18,044 41,457 302,330 3,112 - 18,322 - - 18,044 59,779 302,330 3,112 18,044 59,779 302,330 3,112 18,044 37,859 <t< td=""><td>buildings RM'000 and buildings RM'000 machinery RM'000 vehicles RM'000 others RM'000 18,044 56,181 290,178 3,010 16,580 - 1,485 3,212 578 1,646 - 2,113 9,235 (101) 78 - - (295) (375) (693) 18,044 59,779 302,330 3,112 17,611 123 13,623 169,432 1,046 12,342 12 1,084 18,535 603 2,269 - - (275) (375) (692) 135 14,707 187,692 1,257 13,920 17,909 45,072 114,638 1,855 3,691 17,921 42,558 120,746 1,964 4,238 11 933 19,332 473 1,989 18,044 41,457 302,330 3,112 17,611 - 18,322 - - - <t< td=""><td>buildings RM*000 and buildings RM*000 machinery RM*000 vehicles RM*000 others RM*000 in-progress RM*000 18,044 56,181 290,178 3,010 16,580 1,095 - 1,485 3,212 578 1,646 10,322 - 2,113 9,235 (101) 78 (11,417) - - (295) (375) (693) - 18,044 59,779 302,330 3,112 17,611 - 123 13,623 169,432 1,046 12,342 - - - (177) 1 - - - (177) 1 - 135 14,707 187,692 1,257 13,920 - 17,909 45,072 114,638 1,855 3,691 - 17,921 42,558 120,746 1,964 4,238 1,095 18,044 41,457 302,330 3,112 17,611 - 18,044</td><td>buildings RM/1000 and buildings RM/1000 machinery RM/1000 vehicles RM/1000 others RM/1000 in-progress RM/1000 2002 RM/1000 18,044 56,181 290,178 3,010 16,580 1,095 385,088 - 1,485 3,212 578 1,646 10,322 17,243 - 2,113 9,235 (101) 78 (11,417) (92) - - (295) (375) (693) - 400,876 18,044 59,779 302,330 3,112 17,611 - 400,876 123 13,623 169,432 1,046 12,342 - 196,566 12 1,084 18,535 603 2,269 - 22,503 - - (275) (375) (692) - 217,711 17,909 45,072 114,638 1,855 3,691 - 183,165 17,921 42,558 120,746 1,964 4,238 1,095 - <tr< td=""></tr<></td></t<></td></t<>	buildings RM'000 and buildings RM'000 machinery RM'000 vehicles RM'000 others RM'000 18,044 56,181 290,178 3,010 16,580 - 1,485 3,212 578 1,646 - 2,113 9,235 (101) 78 - - (295) (375) (693) 18,044 59,779 302,330 3,112 17,611 123 13,623 169,432 1,046 12,342 12 1,084 18,535 603 2,269 - - (275) (375) (692) 135 14,707 187,692 1,257 13,920 17,909 45,072 114,638 1,855 3,691 17,921 42,558 120,746 1,964 4,238 11 933 19,332 473 1,989 18,044 41,457 302,330 3,112 17,611 - 18,322 - - - <t< td=""><td>buildings RM*000 and buildings RM*000 machinery RM*000 vehicles RM*000 others RM*000 in-progress RM*000 18,044 56,181 290,178 3,010 16,580 1,095 - 1,485 3,212 578 1,646 10,322 - 2,113 9,235 (101) 78 (11,417) - - (295) (375) (693) - 18,044 59,779 302,330 3,112 17,611 - 123 13,623 169,432 1,046 12,342 - - - (177) 1 - - - (177) 1 - 135 14,707 187,692 1,257 13,920 - 17,909 45,072 114,638 1,855 3,691 - 17,921 42,558 120,746 1,964 4,238 1,095 18,044 41,457 302,330 3,112 17,611 - 18,044</td><td>buildings RM/1000 and buildings RM/1000 machinery RM/1000 vehicles RM/1000 others RM/1000 in-progress RM/1000 2002 RM/1000 18,044 56,181 290,178 3,010 16,580 1,095 385,088 - 1,485 3,212 578 1,646 10,322 17,243 - 2,113 9,235 (101) 78 (11,417) (92) - - (295) (375) (693) - 400,876 18,044 59,779 302,330 3,112 17,611 - 400,876 123 13,623 169,432 1,046 12,342 - 196,566 12 1,084 18,535 603 2,269 - 22,503 - - (275) (375) (692) - 217,711 17,909 45,072 114,638 1,855 3,691 - 183,165 17,921 42,558 120,746 1,964 4,238 1,095 - <tr< td=""></tr<></td></t<>	buildings RM*000 and buildings RM*000 machinery RM*000 vehicles RM*000 others RM*000 in-progress RM*000 18,044 56,181 290,178 3,010 16,580 1,095 - 1,485 3,212 578 1,646 10,322 - 2,113 9,235 (101) 78 (11,417) - - (295) (375) (693) - 18,044 59,779 302,330 3,112 17,611 - 123 13,623 169,432 1,046 12,342 - - - (177) 1 - - - (177) 1 - 135 14,707 187,692 1,257 13,920 - 17,909 45,072 114,638 1,855 3,691 - 17,921 42,558 120,746 1,964 4,238 1,095 18,044 41,457 302,330 3,112 17,611 - 18,044	buildings RM/1000 and buildings RM/1000 machinery RM/1000 vehicles RM/1000 others RM/1000 in-progress RM/1000 2002 RM/1000 18,044 56,181 290,178 3,010 16,580 1,095 385,088 - 1,485 3,212 578 1,646 10,322 17,243 - 2,113 9,235 (101) 78 (11,417) (92) - - (295) (375) (693) - 400,876 18,044 59,779 302,330 3,112 17,611 - 400,876 123 13,623 169,432 1,046 12,342 - 196,566 12 1,084 18,535 603 2,269 - 22,503 - - (275) (375) (692) - 217,711 17,909 45,072 114,638 1,855 3,691 - 183,165 17,921 42,558 120,746 1,964 4,238 1,095 - <tr< td=""></tr<>

Of the land and buildings of the Company, RM17,466,000 (2001: RM17,466,000) is in respect of the net book value of the freehold land, RM8,638,000 (2001: RM8,756,000) is in respect of the net book value of the long term leasehold land.

11. PROPERTY, PLANT AND EQUIPMENT (contd.)

The leasehold land and buildings of the Group and of the Company were valued by the directors in 1981 based on professional appraisals by an independent valuer using open market values. These assets have continued to be stated on the basis of their 1981 valuations, as allowed by the MASB Standard No.15, 'Property, Plant and Equipment'.

The aggregate net book value of property, plant and equipment, had all assets been stated based on their costs would have been RM196,235,000 (2001: RM206,679,000) in respect of the Group and RM178,582,000 (2001: RM183,610,000) in respect of the Company.

The tax effects in respect of the surplus that arose upon revaluation of properties had not been accounted for in view of there being no intention to dispose of these properties in the foreseeable future.

12. SUBSIDIARY COMPANIES

	COMPANY		
	2002 RM '000	2001 RM '000	
	11111 000	11111 000	
Investment in subsidiary companies, at cost	1,909	1,909	

The subsidiaries of the Company are:

			Percentage of equity		
		Country of	2002	2001	
Name	Principal activity	incorporation	%	%	
Carlsberg Marketing Sdn. Bhd.	Marketing and distribution of beer, stout, shandy and non-alcoholic beverages	Malaysia	100	100	
Euro Distributors Sdn. Bhd.	Dormant	Malaysia	100	100	

13. ASSOCIATED COMPANY

	GROUP		COMP	ANY
	2002	2001	2002	2001
	RM '000	RM '000	RM '000	RM '000
Investment in associated company quoted outside Malaysia:				
Group's share of net assets at acquisition	10,807	10,807		
Premium on acquisition	133	133		
Cost of investment	10,940	10,940	10,940	10,940

13. ASSOCIATED COMPANY (contd.)

,,,,,,,,,,,,,,,,,,,,,,,,,,,,,,,,,,,,,,,	GROUP		COMPANY	
	2002	2001	2002	2001
	RM '000	RM '000	RM '000	RM '000
Share of post-acquisition profits				
and reserves brought forward	3,241	1,511	-	-
Share of results for the year	2,170	1,730	-	-
Dividends received	(725)	-	-	-
Share of post-acquisition profits				
and reserves carried forward	4,686	3,241	-	-
Forther and Million and and				
Exchange difference on	(0.050)	(4.040)		
translation of net assets	(2,056)	(1,240)	-	-
Provision for diminution	-	(4,600)	-	(4,600)
	13,570	8,341	10,940	6,340
Damasa ata dha Casa ah an afa				
Represented by Group's share of:				
Net tangible assets	13,437	8,341		
Premium on acquisition	133	-		
·				
	13,570	8,341		
Market value as at 31 December	32,976	21,606	32,976	21,606

Details of the associated company are:

			Percentag	e of equity
		Country of	2002	2001
Name	Principal activity	incorporation	%	%
The Lion Brewery Ceylon Limited	Manufacturing, marketing and distribution of beer, stout, shandy and non-alcoholic beverages	Sri Lanka	24.6	24.6

In conjunction with the investment undertaken in The Lion Brewery Ceylon Limited, the directors entered into a call option with the principal licensor, Carlsberg A/S, a company incorporated in Denmark, allowing Carlsberg A/S to acquire the Company's interest in the associated company, should certain events occur. The purchase consideration is to be based on an agreed formula and in any event to be a minimum of the original purchase price paid by the Company. The directors of the Company consider the likelihood of occurrence of such events as remote.

14. MARKETABLE SECURITIES

GROUP/COMPANY 2002 2001 RM '000 RM '000 Shares quoted in Malaysia, at cost 3,983 3,983 Provision for diminution in value (2,250)(2,250)1,733 1,733 Market value at 31 December 1,568 1,600

15. INVENTORIES

Finished goods and work-in-progress Raw, packaging and other materials Spare parts for machinery

GRO	OUP	COMPANY			
2002	2001	2002	2001		
RM '000	RM '000	RM '000	RM '000		
10,947	26,856	6,678	6,582		
12,636	8,856	6,079	5,650		
5,017	5,306	5,017	5,196		
28,600	41,018	17,774	17,428		

Of the above, spare parts for machinery in respect of the Group and of the Company are stated at net realisable value. During the year, consumption of spare parts and machinery charged in the income statements of the Group and of the Company amounted to RM2.2 million (2001: RM3.2 million).

16. TRADE RECEIVABLES

Trade debtors Provision for doubtful debts

- specific
- general

GRO	OUP	COME	PANY	
2002	2001	2002	2001	
RM '000	RM '000	RM '000	RM '000	
				_
130,632	112,111	-	-	
				_
(4,836)	(4,974)	-	-	
-	(5,600)	-	-	
				•
(4,836)	(10,574)	-	-	
125,796	101,537	-	-	

The Group's normal trade credit terms range from 45 to 60 days. Other credit terms are assessed and approved on a case-by-case basis.

The Group has no significant concentration of credit risk that may arise from exposure to a single debtor or to group of debtors.



17. OTHER RECEIVABLES

Due from subsidiary company Due from related companies Other debtors and prepayments

GRO	OUP	COMPANY			
2002	2001	2002	2001		
RM '000	RM '000	RM '000	RM '000		
-	-	23,395	-		
703	-	-	-		
17,575	17,570	9,808	11,505		
18,278	17,570	33,203	11,505		

Included in other debtors and prepayments of the Company and of the Group is an amount of RM238,000 (2001: RM253,000) in respect of a housing loan granted to an Alternate Director of the Company, in accordance with the Housing Loan Scheme applicable to executive staff.

The amount due from subsidiary company is unsecured, interest-free and has no fixed terms of repayment. The amount arose out of inter-company sales, dividends, fund transfers, and other normal inter-company transactions in the normal course of business.

The amounts due from related companies are unsecured, interest-free and have no fixed terms of repayment; they are trade in nature.

The Group has no significant concentration of credit risk that may arise from exposure to a single debtor or to group of debtors.

18. BANK BALANCES AND DEPOSITS

Deposits with licensed banks and other financial institutions Cash and bank balances

OUP	COMP	PANY
2001	2002	2001
RM '000	RM '000	RM '000
269,134	252,556	266,563
19,537	390	384
288,671	252,946	266,947
	2001 RM '000 269,134 19,537	2001 2002 RM '000 RM '000 269,134 252,556 19,537 390

The weighted average interest rates during the financial year and the average maturities of deposits as at 31 December 2002 were as follows:

	Weighted Average	Average
	Interest Rates	Maturities
	%	Days
Licensed banks	2.82	3 2
Other financial institutions	2.36	2 1

Other financial institutions refer to offshore bank.

19. TRADE PAYABLES

The normal trade credit terms granted to the Group range from 30 to 90 days.

The comparative includes RM16,040,000 reclassified from items included previously as Other Payables (see Note 20).

20. OTHER PAYABLES

	GRO	OUP	COMP	ANY
	2002	2001	2002	2001
	RM '000	RM '000	RM '000	RM '000
Due to holding company	11,191	-	11,191	-
Due to a significant shareholder				
corporation	-	4,333	-	4,186
Due to subsidiary company	-	-	-	35,657
Due to related companies	5,569	-	3,805	-
Due to related companies of a				
significant shareholder corporation	-	2,254	-	1,140
Other creditors and accruals	39,458	33,578	13,033	8,965
	56,218	40,165	28,029	49,948

The amount due to subsidiary company is unsecured, interest-free and has no fixed terms of repayment. The amount arose out of inter-company sales, dividends, fund transfers, and other normal inter-company transactions in the normal course of business.

The amounts due to holding company, significant shareholder corporation and related companies are unsecured, interest-free, have no fixed terms of repayment; they are trade in nature.

The comparative is stated after reclassification to Trade Payables of RM16,040,000 in respect of production-related liabilities.

Other creditors and accruals for the Group mainly comprise accruals for trade offer incentives of approximately RM11,813,000 (2001: RM9,834,000) and other accrued expenses of RM27,645,000 (2001: RM23,744,000).

21. SHARE CAPITAL

	-	Amount		
			2001	
000	000	KIVI UUU	RM '000	
300,000	300,000	300,000	300,000	
153,010	153,000	153,010	153,000	
674	10	674	10	
153,684	153,010	153,684	153,010	
	shares of 2002 '000 300,000 153,010 674	153,010 153,000 1000	shares of RM1 each 2002 2001 2002 2000 2000 RM '000 RM '000 2000 2000 2000 2000 2000 2000 200	

21. SHARE CAPITAL (contd.)

As at 31 December 2002, the number of outstanding shares in issue and fully paid is 152,519,000 ordinary shares of RM1.00 each.

Pursuant to the Employees' Share Option Scheme, options to subscribe for 1,265,000 ordinary shares of RM1.00 each had been granted to eligible employees of the Group.

As of 31 December 2002, 684,000 ordinary shares of RM1.00 each had been issued at RM8.09 per share for cash, upon exercise of options granted pursuant to the Scheme.

Subsequent to 31 December 2002 and as of 14 March 2003, a further 31,000 ordinary shares of RM1.00 each had been issued at RM8.09 per share for cash, upon exercise of options granted pursuant to the Scheme.

Details regarding Treasury Shares held are set out in Note 23.

22. RESERVES

	GROUP		COMPANY	
	2002	2001	2002	2001
	RM '000	RM '000	RM '000	RM '000
Retained earnings				
- Distributable	367,013	368,766	247,561	203,809
- Non-distributable	12,043	12,043	12,043	12,043
Total retained earnings	379,056	380,809	259,604	215,852
Share premium	4,850	7 1	4,850	7 1
0.1				
Other reserves:				
General reserve	F 700	F 700	F 700	F 700
General reserve	5,766	5,766	5,766	5,766
Capital reserve	10,524	10,524	6,593	6,593
Cupital reserve	10,324	10,324	0,000	0,555
Exchange reserve	(2,056)	(1,240)	-	-
Total reserves	398,140	395,930	276,813	228,282
Total Distributable Reserves	372,779	374,532	253,327	209,575
Total Non-distributable Reserves	25,361	21,398	23,486	18,707
TOTAL RESERVES	398,140	395,930	276,813	228,282

The non-distributable retained earnings have been allocated based on the cost of treasury shares held.

As at 31 December 2002, the Company has tax exempt profits available for distribution of approximately RM52,940,000 (2001: RM122,463,000), subject to the agreement of the Inland Revenue Board.

22. RESERVES (contd.)

The Company has sufficient tax credit under Section 108 of the Income Tax Act 1967 and the balance in the tax exempt income account to frank the payment of dividends out of its entire retained profits as at 31 December 2002.

(a) General Reserve

The general reserve comprises the amount set aside to account for the maximum potential deferred tax liabilities that may arise over and above the amount that has been provided for in the financial statements based on the accounting policies. There were no movements during the year.

(b) Capital Reserve

This reserve comprises primarily revaluation reserve on long term leasehold land held by the Company and capitalisation of a subsidiary company's revenue reserves upon its bonus issue of shares previously. There were no movements during the year.

(c) Exchange Reserve

The exchange reserve comprises all foreign exchange differences arising from the equity-accounting of a foreign associate.

GROUP		COMPANY	
02	2001	2002	2001
'000	RM '000	RM '000	RM '000
,240)	908	-	-
(816)	(2,148)	-	-
,056)	(1,240)	-	-
	,240) (816)	,240) 908 (816) (2,148)	,240) 908 - (816) (2,148) -

GROUP/COMPANY

23. TREASURY SHARES

2002 2001 RM '000 RM '000 Balance at 1 January 12,043 12,043 Acquisition of treasury shares Treasury shares sold/distributed Balance at 31 December 12,043 12,043

The shareholders of the Company, by an ordinary resolution passed in a general meeting held on 29 April 1999, approved the Company's plan to repurchase its own shares.



23. TREASURY SHARES (contd.)

In the financial year ended 31 December 1999, the Company repurchased 1,165,000 of its issued shares from the open market. The aggregate consideration paid for the repurchased shares was RM12,042,622, representing an average price of RM10.34 per share. The lowest and the highest prices paid for each share were RM9.75 and RM10.60 respectively. The repurchase transactions were financed by internally generated funds. The shares repurchased are being held as treasury shares in accordance with the provisions of Section 67A of the Companies Act, 1965. No further shares were repurchased during the financial year ended 31 December 2002, and none of the previously repurchased shares were reissued or distributed as share dividends.

24. DEFERRED TAXATION

	GROUP		COMPANY	
	2002	2001	2002	2001
	RM '000	RM '000	RM '000	RM '000
Balance at 1 January	14,034	12,834	14,034	12,834
Transfer from income statement	350	1,200	350	1,200
Balance at 31 December	14,384	14,034	14,384	14,034

These amounts represent primarily the tax effects of timing differences on property, plant and equipment.

The Group's maximum potential liability to deferred taxation as at 31 December 2002 is estimated to be RM20,150,000 (2001: RM19,800,000), of which RM5,766,000 (2001: RM5,766,000) has been set aside in General Reserve after taking account of the above provision for deferred taxation.

Deferred taxation not provided for in the financial statements of the Group and Company arising from revaluation of property, plant and equipment which are held for long term use amounts to RM1,283,000 (2001: RM1,310,000). The comparative of RM1,310,000 has been restated from the amount disclosed in the previous year, of RM1,846,000, upon factoring the extent to which such assets had been amortised.

25. CAPITAL COMMITMENTS

Commitments in respect of expenditure contracted for:-

Approved by the directors but not contracted for:-

	GR	OUP	COMPANY		
	2002	2001	2002	2001	
_	RM '000	RM '000	RM '000	RM '000	
	4,969	14,416	4,633	13,852	
	15,999	29,136	11,381	21,228	

26. OPERATING LEASE COMMITMENTS

The future minimum lease payments under non-cancellable operating leases are as follows:

	GR	OUP	COMP	PANY
	2002	2001	2002	2001
	RM '000	RM '000	RM '000	RM '000
In respect of premises:				
Not later than 1 year	294	230	-	3 5
Within 1 to 5 years	247	190	-	-
	541	420	-	3 5

27. SIGNIFICANT RELATED PARTY TRANSACTIONS

2002 2001 2002 2001 RM '000 RM '00
Transactions with: Holding Company Carlsberg Asia Pte. Ltd. Royalties payable Sponsorship contribution payable 3,561 - Significant shareholder corporation of the holding company
Holding Company Carlsberg Asia Pte. Ltd. Royalties payable Sponsorship contribution payable 3,561 Significant shareholder corporation of the holding company
Holding Company Carlsberg Asia Pte. Ltd. Royalties payable Sponsorship contribution payable 3,561 - Significant shareholder corporation of the holding company
Carlsberg Asia Pte. Ltd. Royalties payable Sponsorship contribution payable 3,561 - Significant shareholder corporation of the holding company
Carlsberg Asia Pte. Ltd. Royalties payable Sponsorship contribution payable 3,561 - Significant shareholder corporation of the holding company
Sponsorship contribution payable 3,561 Significant shareholder corporation of the holding company
Significant shareholder corporation of the holding company
of the holding company
of the holding company
Carlsberg Breweries A/S Purchases 347 - 327 -
Significant shareholder corporation
Carlsberg Breweries A/S
Sales - 34,945
Purchases - 926 - 926
Royalties payable - 15,655 - 8,757
Delete de annue qui es
Related companies Sales to:
Carlsberg Singapore Pte. Ltd. 4,271
Purchases from:
Carlsberg Brewery (Guangdong) Ltd. 7,657
Technical consultancy fee payable to:
Danbrew Ltd. A/S 606 - 606 -

27. SIGNIFICANT RELATED PARTY TRANSACTIONS (contd.)

	GR	OUP	COMP	PANY
	2002	2001	2002	2001
	RM '000	RM '000	RM '000	RM '000
Related companies of a significant				
shareholder corporation				
Sales to:				
Carlsberg Singapore Pte. Ltd.	-	737	-	-
Purchases from:				
Carlsberg Brewery (Guangdong) Ltd.		1,939		
Cansperg Brewery (Guanguong) Ltd.	-	1,939	-	-
Technical consultancy fee payable to:				
Danbrew Ltd. A/S	_	1,649	_	1,649
, ,		,		, -
Sponsorship contribution payable to:				
Carlsberg Asia Pte. Ltd.	-	1,140	-	-
Related parties (common directors)*				
Purchases from:				
UMW Toyota Motor Sdn. Bhd.	570	1,000	403	502
Kian Joo Packaging Sdn. Bhd	20,288	21,504	20,288	21,504
× M/H. discontant discontinuo				
* With direct or indirect interest in either				
one or both companies				
Subsidiary company				
Carlsberg Marketing Sdn Bhd				
Sales	-	_	617,659	619,156
Transfer of property, plant and			017,000	0.0,.00
equipment at net book value	_	_	76	_
Management fee received	-	_	3,600	2,400
Rental income	-	_	780	180
Dividend income	_	_	108,900	99,000

The directors are of the opinion that all the transactions above have been entered into in the normal course of business and have been established on terms and conditions that are not materially different from those obtainable in transactions with unrelated parties.

28. SEGMENTAL INFORMATION

The Group operates principally in the brewing industry in Malaysia, in the production and sale of beer, stout, shandy and non-alcoholic beverages. The other segments are not significant. Accordingly, information analysing geographical and industry segments is not presented.

29. CONTINGENCIES: MATERIAL LITIGATION

The Company is involved in the following pending litigation matters:

- (a) On 30 April 1999, a Statement of Claim was filed in court by Asia Pacific Breweries Limited/Guinness Anchor Berhad against the Company over an advertisement that appeared in certain newspapers. The Company had filed its Statement of Defence and the case is still pending trial.
 - The solicitors have advised that the Company's prospects of successfully defending the suit are good and any damages arising would occur only in the event of a finding against the Company on liability. The solicitors have advised that they are unable to make an estimate for any damages arising as the outcome of the case and damages arising, if any, are within the discretion of the Court.
- (b) On 12 October 1999, the Company filed a Statement of Claim against Guinness Anchor Berhad in respect of their advertisements in the newspapers and other media associating Heineken with the World Cup Golf tournament which was held in Malaysia on 18 to 21 November 1999. The Company had obtained an inter-parte injunction against Guinness Anchor Berhad restraining such advertisements for the duration of the tournament. The case is still pending.

The solicitors have advised that the Company is well positioned to prove liability, damages and other remedies against the defendant at trial. However, the potential financial outcome arising from the suit is not possible to estimate at this time.

30. FINANCIAL INSTRUMENTS

Financial Risk Management Objectives and Policies

The Group's financial risk management policies seek to ensure that adequate financial resources are available for the development of the Group's business whilst managing its foreign exchange and credit risks. The Group operates within clearly defined guidelines that are approved by the Board and the Group's policy is not to engage in speculative transactions.

(a) Foreign Exchange Risks

The objectives of the Group's foreign exchange policies are directed at enabling the Group to manage exposures that arise from transactional activities within a framework of controls that does not expose the Group to unnecessary foreign exchange risks. The Group covers substantially all foreign exchange exposures arising from its foreign currency payables and on cash flows to be applied in anticipated transactions denominated in foreign currencies, through foreign currency deposits.

(b) Credit Risks

Credit risks, or the risk of counter parties defaulting, are controlled by the application of credit approvals, limits and monitoring procedures. Trade receivables are monitored on an ongoing basis through Group management reporting procedures. All deposits are placed with licensed financial institutions, which are assessed for acceptable creditworthiness.

The Group does not have any significant exposure to any individual customer or counter party nor does it have any major concentration of credit risk related to any financial instrument.

30. FINANCIAL INSTRUMENTS (contd.)

(c) Fair Values

The aggregate value of financial assets and financial liabilities which are not carried at fair value on the balance sheets of the Group and of the Company are represented as follows:

		GRO	OUP	COMP	ANY
		Carrying	Fair	Carrying	Fair
		Amount	Value	Amount	Value
	Note	RM '000	RM '000	RM '000	RM '000
Financial Assets					
Associated company	13	13,570	32,976	10,940	32,976
Marketable securities	1 4	1,733	1,568	1,733	1,568
Due from subsidiary company	17	-	-	23,395	*
Due from related companies	17	703	*	-	-
Financial Libilities					
Due to holding company		11,191	*	11,191	*
Due to related companies		5,569	*	3,805	*

* No disclosure of fair value is made for amounts due from/to subsidiary and related companies as it is not practicable to determine their fair values with sufficient reliability since these balances have no fixed terms of payment. However, the Group does not anticipate the carrying amounts recorded at the balance sheet date to be significantly different from the values that would eventually be received or settled.

The following methods and assumptions are used to estimate the fair value of each class of financial instruments, where applicable, for which it is practical to estimate that value:

(i) Bank Balances and Deposits and Trade and Other Receivables/ Payables

The carrying amounts approximate fair values due to the relatively short-term maturity of these financial instruments.

(ii) Marketable Securities

The fair value of quoted shares is determined by reference to stock exchange quoted market prices at the close of business on the balance sheet date.

Particulars of Group Properties

The Properties included in land and buildings at 31 December 2002 (note 11 to the Accounts) and their net book values are indicated below:-

values are indicated below:-			Date of acquisition or	Land	Approx.Age of Buildings	Net Book Value
Address	Description	Area	revaluation	Tenure	(Years)	RM'000
55, Persiaran Selangor, Section 15, 40200 Shah Alam, Selangor Darul Ehsan	Brewery and Offices	20.00 acres	31/3/81 (revaluation)	Leasehold expiring 23.2.2070	32	35,337
25, Jalan Kilang Dua, Kawasan MIEL, Jelapang, 30100 Ipoh, Perak Darul Ridzuan	Office and Warehouse	0.33 acre	4/10/90 (acquisition)	Leasehold expiring 15.9.2072	25	377
10, Pinggiran Tunku, Bukit Tunku, 50480 Kuala Lumpur, Wilayah Persekutuan	Residential – Bungalow	0.64 acre	1/4/91 (acquisition)	Freehold	31	1,955
83, Jalan Seroja 39, Taman Johor Jaya, 81100 Johor Bahru, Johor Darul Takzim	Office and Warehouse	0.34 acre	20/5/91 (acquisition)	Freehold	10	747
Plot 42, off Lot 2817, Jalan Jelawat, Bandar Seberang Jaya, 13700 Prai, Butterworth	Office and Warehouse	0.75 acre	15/3/92 (acquisition)	Leasehold expiring 18.8.2073	10	1,672
Lot 6, No.34, Towering Industrial Estate, Mile 4½, Jalan Penampang, 88300 Kota Kinabalu, Sabah	Office and Warehouse	0.06 acre	28/3/95 (acquisition)	Leasehold expiring 31.12.2037	23	390
394, Taman AST, Jalan Labu, 70200 Seremban, Negeri Sembilan Darul Khusus	Office and Warehouse	0.04 acre	23/12/96 (acquisition)	Freehold	8	377
Lot 22, Jalan Pengapit 15/19, 40200 Shah Alam, Selangor Darul Ehsan	Factory and Office	1.81 acres	12/3/96 (acquisition)	Leasehold expiring 23.2.2082	12	9,735
25, Jalan IM 14/3, Kawasan Perindustrian Ringan Indera Mahkota, 25200 Kuantan, Pahang Darul Makmur	Office and Warehouse	0.05 acre	17/12/97 (acquisition)	Leasehold expiring 29.3.2097	5	224
No. EMR 3099, Lot No.9 & No. EMR 3100, Lot No.10, No. GM 76, Lot No.35 & No. GM 77, Lot No.36, In The Village of Batu Tiga / Mukim of Damansara, District of Petaling, Selangor Darul Ehsan	Land	6.41 acres	24/7/98 (acquisition)	Freehold	-	15,954
						66 768



66,768

Carlsberg Sales Offices and Depots in Malaysia



PENANG

No.27, Jalan Gottlieb, 10350 Penang.

Tel: 04-226 9430/04-226 9436

Fax: 04-226 9471

BUTTERWORTH

Plot 42, off Lot 2817, Jalan Jelawat, Bandar Seberang Jaya, 13700 Prai, Butterworth. Tel: 04-390 3077

Fax: 04-399 1488

IPOH

25, Jalan Kilang Dua Kawasan MIEL, Jelapang, 30100 Ipoh, Perak Darul Ridzuan. Tel: 05-526 4622/526 2385

Fax: 05-526 4090

CENTRAL

Lot 22, Jalan Pengapit 15/19 Section 15, 40200 Shah Alam Selangor Darul Ehsan. Tel: 03-5522 6688 Fax: 03-5510 1135

SEREMBAN

394, Taman AST, Jalan Labu, 70200 Seremban, Negeri Sembilan Darul Khusus. Tel: 06-762 0319/762 9102 Fax: 06-764 3895

MELAKA

23-23A, Jalan Malinja 1, Taman Malinja, Bukit Baru, 75150 Melaka.

Tel: 06-282 7709/284 1530

Fax: 06-282 7930

BATU PAHAT

24, Jalan Tukas Satu, Taman Soga, 83000 Batu Pahat, Johor Darul Takzim. Tel: 07-433 2463 Fax: 07-433 2464

JOHOR BAHRU

83, Jalan Seroja 39, Taman Johor Jaya, 81100 Johor Bahru, Johor Darul Takzim. Tel: 07-355 5078 Fax: 07-354 6092

KOTA BAHRU

5591-F, Jalan Sultan Yahya Putra, Wakaf Siku, 15200 Kota Bahru, Kelantan Darul Naim. Tel: 09-744 0624 Fax: 09-744 0624

MENTAKAB

2, Jalan Keruing, Taman Rimba, 28400 Mentakab, Pahang Darul Makmur. Tel: 09-277 3976

KUANTAN

25, Jalan IM14/3, Kawasan Perindustrian Ringan Indera Mahkota, 25200 Kuantan, Pahang Darul Makmur. Tel: 09-508 8348/508 8349 Fax: 09-508 8343

KOTA KINABALU

Lot 6, No.34, Towering Industrial Estate, Mile 4 1/2, Jalan Penampang, 88300 Kota Kinabalu, Sabah. Tel: 088-715 091/715 019 Fax: 088-717 480

TAWAU

TB 7542, Lot 2, Da Hua Garden, Phase 3, Jalan Bunga Raya, 91000 Tawau, Sabah. Tel: 089-714 986 Fax: 089-714 686

SANDAKAN

Lot 9, Block A, Bandar Nam Tung 90007 Sandakan, Sabah.

Tel: 089-611 748

KUCHING

287, Section 9, KTLD, Ground & 1st Floor Rubber Road, 93762 Kuching, Sarawak. Tel: 082-425 319/425 320 Fax: 082-421 660

Analysis of Shareholdings

as at 28 February 2003

Size of Holdings	No. of Shareholders	% of Shareholders	No. of Shares	% of Shares
1 - 999	680	14.84	146,945	0.10
1,000 - 10,000	3,041	66.37	8,692,718	5.70
10,001 - 100,000	752	16.41	21,514,644	14.10
100,001 - 7,627,299*	107	2.34	37,417,193	24.53
7,627,300 and above**	2	0.04	84,774,500	55.57
Total	4,582	100.00	152,546,000	100.00

Class of Share: RM1.00 Ordinary Share Voting Rights : 1 Vote Per Ordinary Share

Thirty Largest Shareholders

	Name	Number of Shares	% of Shares
1.	UOBM Nominees (Asing) Sdn Bhd	75,917,500	49.77
	Carlsberg Asia Pte Ltd		
2.	Silvercord Capital (Singapore) Limited	8,857,000	5.81
3.	Malaysia Nominees (Tempatan) Sendirian Berhad	4,542,660	2.98
	Great Eastern Life Assurance (Malaysia) Berhad (PAR 1)		
4.	Malaysia Nominees (Tempatan) Sendirian Berhad	2,191,000	1.44
	Great Eastern Life Assurance (Malaysia) Berhad (PAR 2)		
5.	UOBM Nominees (Asing) Sdn Bhd	2,000,000	1.31
	Deutsche Bank AG (GCS) London For BP Pension Trustees Lin	nited	
6.	Citicorp Nominees (Asing) Sdn Bhd	1,500,000	0.98
	CB LDN for First State Asia Pacific Fund		
7.	UOBM Nominees (Tempatan) Sdn Bhd	1,100,000	0.72
	Pledged Securities Account For Wong Yoke Fong @ Wong Nyo	k Fing	
8.	Malaysia Nominees (Tempatan) Sendirian Berhad	1,071,340	0.70
	Great Eastern Life Assurance (Malaysia) Berhad (NON PAR	1)	
9.	Mak Tian Meng	1,071,040	0.70
10.	HSBC Nominees (Asing) Sdn Bhd	942,000	0.62
	General Motors Employees Global Group Pension Trust		
11.	Citicorp Nominees (Asing) Sdn Bhd	913,500	0.60
	American International Assurance Company Limited (P COR	E)	
12.	Mayban Nominees (Asing) Sdn Bhd	774,750	0.51
	DBS Bank For Mrs Theresa Foo Nee Cheng		
13.	Cartaban Nominees (Asing) Sdn Bhd	759,000	0.50
	Boston Safe Deposit and Trust Company For Commonwealt	h	
	Of Massachusetts Pension Reserve Investment Trust		

^{*} Less than 5% of issued shares ** 5% and above of issued shares

Thirty Largest Shareholders (contd.)

	Name	Number of Shares	% of Shares
14.	Tai Tak Estates Sdn Bhd	750,000	0.49
15.	Asia Life (M) Berhad As Beneficial Owner (M'sia Life Fund)	747,500	0.49
16.	Cartaban Nominees (Asing) Sdn Bhd	727,000	0.48
	Boston Safe Deposit and Trust Company for Commonwealth of	of	
	Pennsylvania Public School Employees Retirement System		
17.	Citicorp Nominees (Tempatan) Sdn Bhd	661,500	0.43
	Prudential Assurance Malaysia Berhad (PAR Fund)		
18.	Cartaban Nominees (Asing) Sdn Bhd	499,000	0.33
	Boston Safe Deposit and Trust Company for SBC Pension Ben	efit Plan	
19.	HDM Nominees (Asing) Sdn Bhd	483,750	0.32
	UOB Kay Hian Pte Ltd for Kwong Soon Engineering Co Pte Ltd	I	
20.	Universal Trustee (Malaysia) Berhad Mayban Balanced Trust F	und 461,000	0.30
21.	UOBM Nominees (Asing) Sdn Bhd	455,000	0.30
	Chung Khiaw Bank Nominees (Pte) Ltd for Ko Choon Huat		
22.	Ho Sim Guan	450,000	0.29
23.	John Hancock Life Insurance (Malaysia) Berhad	396,000	0.26
24.	AMSEC Nominees (Asing) Sdn Bhd	387,000	0.25
	Fraser Securities Pte Ltd for The Asia Life Assurance Society	Ltd	
25.	Malaysia Nominees (Tempatan) Sendirian Berhad	379,000	0.25
	Great Eastern Life Assurance (Malaysia) Berhad (SHF)		
26.	Cartaban Nominees (Asing) Sdn Bhd	376,000	0.25
	State Street London Fund XCB9 for Aberdeen Asian		
	Smaller Companies Investment Trust PLC		
27.	Universal Trustee (Malaysia) Berhad Pacific Premier Fund	352,000	0.23
28.	AM Nominees (Tempatan) Sdn Bhd	343,000	0.22
	Pertubuhan Keselamatan Sosial		
29.	HLG Nominee (Tempatan) Sdn Bhd	329,000	0.22
	HLG Asset Management Sdn Bhd for Pertubuhan Keselamatan S	Sosial	
30.	Allianz General Insurance Malaysia Berhad	304,000	0.20
	Total	109,740,540	71.95

Substantial Shareholders

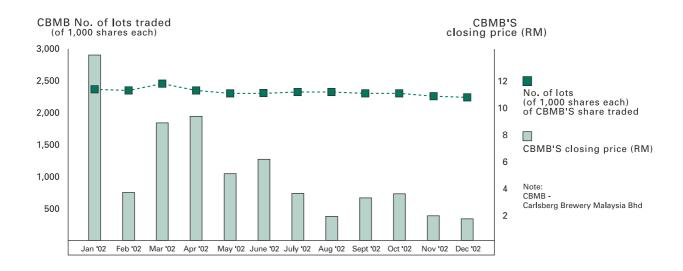
		Direct Interest		
	Name	Number of Shares	% of Shares	
1.	Carlsberg Asia Pte Ltd	75,917,500	49.77	
2.	Silvercord Capital (Singapore) Limited	8,857,000	5.81	
	Total	84,774,500	55.58	

Share Buy-Back

	No. of Shares	Purchase Price	Purchase Price Per Share (RM)		Total Cost (RM)	
	Purchased (Units)	Lowest	Highest	Per Share (RM)		
August 99	577,000	9.75	10.30	10.09	5,822,317.83	
September 99	588,000	10.30	10.60	10.58	6,220,304.57	
Total	1,165,000	9.75	10.60	10.34	12,042,622.40	

No further shares were repurchased during the year ended 31 December 2002. None of the repurchased shares were reissued, cancelled or distributed as share dividends during the period under review.

Share Performance



Material Contracts

The particulars of material contracts of the Group with its major shareholder, Carlsberg Asia Pte Ltd ("CAPL") and some of its related parties, subsisting as at 31 December 2002 or entered into since the end of the previous financial year, are as follows:-

- 1. A call option agreement between Carlsberg Brewery Malaysia Berhad ("CBMB") and Carlsberg A/S ("CAS") on 18 November 1996, allowing CAS to acquire CBMB's interest in The Lion Brewery Ceylon Limited, should certain events occur. The purchase consideration is to be based on an agreed formula and in any event, to be a minimum of the original purchase price paid by CBMB. CAS is related to a major shareholder of CAPL.
- 2. An agreement between CBMB and CAPL to be dated 1 January 2002 for, inter-alia, the exclusive use of trade names and the supply of technical and commercial assistance by CAPL. The royalties payable by CBMB is based on an agreed formula.
- 3. An agreement between Carlsberg Marketing Sdn Bhd ("CMSB"), a wholly-owned subsidiary of CBMB, and CAPL to be dated 1 January 2002 for the appointment of CMSB as sole and exclusive distributor of products manufactured in CBMB's brewery. The royalties payable by CMSB is based on an agreed formula.
- An agreement between Chang International Limited ("CIL") and CBMB on 22 July 2002 for, inter-alia, 4. the exclusive use of trade names and the supply of technical and commercial assistance by CIL. The royalties payable by CBMB is based on an agreed formula and payment is to commence from 1 January 2005. CIL is related to a major shareholder of CAPL.

There are no material contracts of the Group with the Directors of CBMB subsisting as at 31 December 2002 or entered into since the end of the previous financial year.



Resolution 10

Notice of Annual General Meeting

NOTICE IS HEREBY GIVEN that the Thirty-Third Annual General Meeting of the Company will be held at Sheraton Subang Hotel & Towers, Jalan SS12/1, 47500 Subang Jaya, Selangor Darul Ehsan, on Monday, 28 April 2003 at 11.00 a.m. for the following purposes:

AGENDA

Ordinary Business

Directors to fix their remuneration.

	·	
1.	To receive and adopt the Audited Accounts for the year ended 31 December 2002 together with the Directors' and Auditors' reports thereon.	Ordinary Resolution 1
2.	To sanction the declaration of a Final Dividend of 15 sen per share less Malaysian income tax and a Special Tax Exempt Dividend of 50 sen per share in respect of the year ended 31 December 2002.	Ordinary Resolution 2
3	To re-elect Yang Berbahagia Dato' Jorgen Bornhoft who retires pursuant to Article 92(a) of the Company's Articles of Association.	Ordinary Resolution 3
4.	To re-elect Mr Mogens Thomsen who retires pursuant to Article 92(a) of the Company's Articles of Association.	Ordinary Resolution 4
5.	To re-elect Mr Paul Assar Bergqvist who retires pursuant to Article 92(e) of the Company's Articles of Association.	Ordinary Resolution 5
6.	To re-elect Mr Bjorn Sondenskov who retires pursuant to Article 92(e) of the Company's Articles of Association.	Ordinary Resolution 6
7.	To re-elect Mr Chin Voon Loong who retires pursuant to Article 92(e) of the Company's Articles of Association.	Ordinary Resolution 7
8.	To consider and if thought fit, pass the following resolution in accordance with Section 129(6) of the Companies Act, 1965:	Ordinary Resolution 8
	"THAT Mr Chan Hua Eng who is over the age of seventy years and retiring in accordance with Section 129 of the Companies Act, 1965, be and is hereby re-appointed a Director of the Company to hold office until the next Annual General Meeting of the Company."	
9.	To consider and if thought fit, pass the following resolution in accordance with Section 129(6) of the Companies Act, 1965:	Ordinary Resolution 9
	"THAT Yang Berbahagia Jen (B) Tan Sri Dato' Mohd. Ghazali bin Dato' Mohd Seth who is over the age of seventy years and retiring in accordance with Section 129 of the Companies Act, 1965, be and is hereby re-appointed a Director of the Company to hold office until the next Annual General Meeting of the Company."	
10.	To re-appoint Messrs Ernst & Young as Auditors of the Company and to authorise the	Ordinary

Special Business

To transact any other ordinary business for which notice has been given.

11. AUTHORITY TO ISSUE SHARES PURSUANT TO SECTION 132D OF THE COMPANIES ACT, 1965

Ordinary Resolution 11

"THAT subject always to the Companies Act, 1965, the Articles of Association of the Company and the approvals of the relevant governmental/regulatory authorities, the Directors be and are hereby empowered, pursuant to Section 132D of the Companies Act, 1965, to issue shares in the Company from time to time and upon such terms and conditions and for such purposes as the Directors may deem fit provided that the aggregate number of shares issued pursuant to this Resolution in any one financial year does not exceed 10% of the issued capital of the Company for the time being;

AND THAT the Directors be and are also empowered to obtain the approval for the listing of and quotation for the additional shares so issued on the Kuala Lumpur Stock Exchange and **THAT** such authority shall continue in force until the conclusion of the next Annual General Meeting of the Company."

12. PROPOSED RENEWAL OF SHARE BUY-BACK AUTHORITY

Ordinary Resolution 12

"THAT subject to compliance with Section 67A of the Companies Act 1965, the Requirements of the Kuala Lumpur Stock Exchange and any prevailing laws, rules, regulations, orders, guidelines and requirements issued by any relevant authority, approval be and is hereby given to the Company to utilise not more than RM252.41 million being the combined total of the audited distributable retained earnings and share premium reserves of the Company as at 31 December 2002 which stood at RM247.56 million and RM4.85 million respectively, to purchase on the Kuala Lumpur Stock Exchange ("KLSE") up to 14,243,000 ordinary shares of RM1.00 each of the Company ("shares") which together with the 1,165,000 shares already purchased earlier and retained as treasury shares, represents 10% of the enlarged issued and paid-up share capital of 154,080,000 shares assuming that all the remaining options under the Company's Employees Share Option Scheme is exercised AND THAT upon completion of the purchase by the Company of its own shares, the Directors of the Company be and are hereby authorised to:-

- a) cancel ALL or PART of the shares so purchased and/or to retain ALL or PART of the shares in treasury ("the treasury shares");
- distribute the treasury shares as dividends to the Company's shareholders for the time being and/or to resell the treasury shares on the KLSE; AND/OR
- c) cancel the shares so purchased or cancel the treasury shares and transfer the amount by which the Company's issued capital is diminished to the capital redemption reserve and subsequently apply the capital redemption reserve to pay up unissued shares of the Company to be issued to the Company's shareholders as fully paid bonus shares,

whereby an announcement regarding the intention of the Directors of the Company in relation to the proposed treatment of the shares purchased and rationale thereof has been made to the KLSE AND THAT such authority from the shareholders would be effective immediately upon passing of this Ordinary Resolution and the aforesaid authority from Shareholders will expire at the conclusion of the next Annual General Meeting ("AGM") unless the authority is renewed by ordinary resolution passed at the said AGM (either unconditionally or subject to condition), or upon the expiration of the period within which the next AGM is required by law to be held or if earlier revoked or varied by ordinary resolution of the shareholders of the Company in a general meeting whichever occurs first, but not so as to prejudice the completion of purchase(s) by the Company before the aforesaid expiry date and, in any event, in accordance with the provisions of the guidelines issued by the KLSE or any other relevant authority AND THAT authority be and is hereby given to the Directors of the Company to take all such steps as are necessary including the opening and maintaining of a central depositories account(s) under the Securities Industry (Central Depositories) Act, 1991, and entering into all other agreements, arrangements and guarantees with any party or parties to implement, finalise and give full effect to the aforesaid purchase with full powers to assent to any conditions, modifications, revaluations, variations and/or amendments (if any) as may be imposed by the relevant authorities from time to time and to do all such acts and things as the said Directors may deem fit and expedient in the best interest of the Company."

13. PROPOSED SHAREHOLDERS' MANDATE FOR RECURRENT RELATED PARTY TRANSACTIONS OF A REVENUE OR TRADING NATURE ("PROPOSED SHAREHOLDERS' MANDATE")

Ordinary Resolution 13

"THAT approval be and is hereby given to the Company and its subsidiaries to enter into and give effect to specified recurrent transactions of a revenue or trading nature and with specified classes of the related parties as stated in Clause 3.3 of the Circular to Shareholders dated 4 April 2003 which are necessary for the Group's day to day operations subject to the following:-

- the transactions are in the ordinary course of business and are on terms not more favourable to the related parties than those generally available to the public where applicable and are not to the detriment of the minority shareholders;
- ii) disclosure is made in the annual report of the aggregate value of transactions conducted pursuant to the shareholders' mandate during the financial year and such approval shall continue to be in force until:
 - (a) the conclusion of the first Annual General Meeting ("AGM") of the Company following the forthcoming AGM at which such Proposed Shareholders' Mandate was passed, at which time it will lapse, unless by resolution passed at an AGM whereby the authority is renewed;

Notice of Annual General Meeting (contd.)

- (b) the expiration of the period within which the next AGM of the Company subsequent to the date it is required to be held pursuant to Section 143(1) of the Malaysian Companies Act, 1965 ("the Act") (but shall not extend to such extension as may be allowed pursuant to Section 143(2) of the Act); or
- (c) revoked or varied by resolution passed by the shareholders in a general meeting,

whichever is earlier; and

iii) the Directors and/or any of them be and are hereby authorised to complete and do all such acts and things (including executing such documents as may be required) to give effect to the transactions contemplated and/or authorised by this Ordinary Resolution.

NOTICE OF DIVIDEND PAYMENT AND CLOSURE OF REGISTER

NOTICE IS HEREBY GIVEN THAT, subject to the approval of the shareholders at the Thirty-Third Annual General Meeting to be held on Monday, 28 April 2003, the Final Dividend of 15 sen per share less Malaysian income tax and a Special Tax Exempt Dividend of 50 sen per share in respect of the year ended 31 December 2002 will be payable on 23 May 2003 to members appearing in the Register of Members and Record of Depositors at the close of business on 16 May 2003.

A depositor shall qualify for entitlement to the dividends only in respect of:

- (a) Shares deposited into the depositor's securities account before 12.30 p.m. on 12 May 2003 (in respect of shares which are exempted from mandatory deposit).
- (b) Shares transferred into the depositor's securities account before 4.00 p.m. on 16 May 2003.
- (c) Shares bought on the Kuala Lumpur Stock Exchange on a cum entitlement basis according to the Rules of the Kuala Lumpur Stock Exchange.

By Order of the Board CHIN VOON LOONG

Shah Alam 4 April 2003



Notes:

- A member entitled to attend and vote at the meeting is entitled to appoint another person as his proxy to attend and vote in his stead. A proxy need not be a member of the Company.
- 2. Where the Proxy Form is executed by a corporation, it must be either under its Seal or under the hand of an officer or attorney duly authorised.
- The Proxy Form must be deposited at the Registered Office at No. 55 Persianan Selangor, Section 15, 40200 Shah Alam, Selangor, not less than 48 hours before the time set for the meeting.
- 4. For purpose of determining who shall be entitled to attend this meeting, the Company shall be requesting the Malaysian Central Depository Sdn Bhd to make available to the Company pursuant to Article 50 (9b) of the Articles of Association of the Company and Section 7.18 (2) of the KLSE Listing Requirements, a Record of Depositors as at 22 April 2003 and a Depositor whose name appear on such Record of Depositors shall be entitled to attend this meeting.

EXPLANATORY NOTES ON SPECIAL BUSINESS

Ordinary Resolution 11 - Authority to issue shares pursuant to Section 132D of the Companies Act, 1965

This resolution is proposed pursuant to Section 132D of the Companies Act, 1965, and if passed, will give the Directors of the Company, from the date of the above Annual General Meeting, authority to issue and allot shares from the unissued share capital of the Company for such purposes as the Directors deem fit and in the interest of the Company. This authority, unless revoked or varied at a general meeting, will expire at the conclusion of the next Annual General Meeting of the Company.

Ordinary Resolution 12 - Proposed Renewal of Share Buy-Back Authority

The detailed text on Resolution 12 on the Proposed Renewal of Share Buy-Back Authority is included in the Circular to Shareholders dated 4 April 2003 which is enclosed together with the Annual Report.

Ordinary Resolution 13 - Proposed Shareholders' Mandate for Recurrent Related Party Transactions of a Revenue or Trading Nature

The detailed text on Resolution 13 on the Proposed Shareholders' Mandate for Recurrent Related Party Transactions of a Revenue or Trading Nature is included in the Circular to Shareholders dated 4 April 2003 which is enclosed together with the Annual Report.

Statement Accompanying Notice of Annual General Meeting

Pursuant to Paragraph 8.28(2) of the Kuala Lumpur Stock Exchange Listing Requirement appended hereunder are:

Please refer to "Directors' Profile" on pages 5 to 7 of this Annual Report for details of Directors who are standing for re-election or re-appointment.

A total of six Board meetings were held in the year ended 31 December 2002:

Date	Time	Place
20 February 2002	2.00 p.m.	Carlsberg Brewery Malaysia Berhad, Shah Alam
13 March 2002	2.00 p.m.	Carlsberg Brewery Malaysia Berhad, Shah Alam
28 May 2002	10.00 a.m.	Carlsberg Brewery Malaysia Berhad, Shah Alam
17 June 2002	1.00 p.m.	Carlsberg Brewery Malaysia Berhad, Shah Alam
22 August 2002	3.00 p.m.	Carlsberg Brewery Malaysia Berhad, Shah Alam
18 November 2002	10.00 a.m.	Bangkok

Details of Directors attendance at the Board Meetings held in the year ended 31 December 2002 are as follows:

Directors	No. of meetings attended
Michael luul (resigned on 18.11.02)	5/6
Dato' Jorgen Bornhoft	6/6
Chan Hua Eng	6/6
Jen (B) Tan Sri Dato' Mohd Ghazali bin Dato' Mohd Seth	6/6
Y.A.M. Tunku Naquiyuddin ibni Tuanku Ja'afar	4/6
Tan Sri Datuk Asmat bin Kamaludin	5/6
Mogens Thomsen	6/6
Paul Assar Bergqvist (appointed on 18.11.02)	-
Bjorn Sondenskov (appointed on 1.4.03)	-
Chin Voon Loong (appointed on 1.4.03)	-

Proxy Form



	No.of Shares Held
I/We,	
of	
being a member of the abovenamed Company, hereby appoint	
of	
or failing him	
of	

as my/our proxy to vote for me/us and on my/our behalf at the Thirty-Third Annual General Meeting of the Company to be held on Monday, 28 April 2003 at 11.00 a.m., and at any adjournment thereof. The proxy is to vote on the business before the meeting as indicated below (if no indication is given, the proxy will vote as he thinks fit or abstain from voting):

		FOR	AGAINST
Ordinary Resolution 1	Adoption of the Directors' and Auditors' Reports and Audited Accounts for the year ended 31 December 2002.		
Ordinary Resolution 2	Declaration of Final Dividend and Special Tax Exempt Dividend.		
Ordinary Resolution 3	Re-election of Yang Berbahagia Dato' Jorgen Bornhoft as Director.		
Ordinary Resolution 4	Re-election of Mr Mogens Thomsen as Director.		
Ordinary Resolution 5	Re-election of Mr Paul Assar Bergqvist as Director.		
Ordinary Resolution 6	Re-election of Mr Bjorn Sondenskov as Director.		
Ordinary Resolution 7	Re-election of Mr Chin Voon Loong as Director.		
Ordinary Resolution 8	Re-appointment of Mr Chan Hua Eng as Director.		
Ordinary Resolution 9	Re-appointment of Yang Berbahagia Jen. (B) Tan Sri Dato' Mohd. Ghazali bin Dato' Mohd. Seth as Director.		
Ordinary Resolution 10	Re-appointment of Ernst & Young as auditors and to authorise the Directors to fix their remuneration.		
Ordinary Resolution 11	Authority for Directors to issue shares pursuant to Section 132D of the Companies Act, 1965.		
Ordinary Resolution 12	Proposed Renewal of Share Buy-Back Authority.		
Ordinary Resolution 13	Proposed Shareholders' Mandate for recurrent related party transactions of a revenue or trading nature		

As witness my/our hand the	day of	2003.
Signed by the said		
In the presence of		

Notes

- 1. A member entitled to attend and vote at the meeting is entitled to appoint another person as his proxy to attend and vote in his stead. A proxy need not be a member of the Company.
- 2. Where the Proxy Form is executed by a corporation, it must be either under its Seal or under the hand of an officer or attorney duly authorised.
- 3. The Proxy Form must be deposited at the Registered Office at No. 55 Persiaran Selangor, Section 15, 40200 Shah Alam, Selangor, not less than 48 hours before the time set for the meeting.
- 4. For purpose of determining who shall be entitled to attend this meeting, the Company shall be requesting the Malaysian Central Depository Sdn Bhd to make available to the Company pursuant to Article 50 (9b) of the Articles of Association of the Company and Section 7.18 (2) of the KLSE Listing Requirements, a Record of Depositors as at 22 April 2003 and a Depositor whose name appear on such Record of Depositors shall be entitled to attend this meeting.

first fold

affix stamp here

THE COMPANY SECRETARY
CARLSBERG BREWERY MALAYSIA BERHAD
No. 55, Persiaran Selangor
Section 15
40200 Shah Alam
Selangor Darul Ehsan

second fold

An ultra cool green outside. The same chilled amber inside.



A cool new look outside. The same perfection inside. People the world over have switched to the new Carlsberg green bottle. Are you up to it? MOVE UP, COME UP.



www.carlsberg.com.my